

RANGEMaster sinks & taps



THE SINK & TAP COLLECTION FROM BRITAIN'S NO.1 SINK MANUFACTURER.



Beautifully engineered and delivering all the traditional Rangemaster trademarks of quality, practicality and durability, our wide range of sinks and taps allow you to mix and match to suit your look. From the traditional to the contemporary, you'll find the perfect combination to complement your kitchen.

STAI	INLESS STEEL SINKS	
7	Senator	
7	Arlington	
8	Mezzo	
8	Chicago	
9	Manhattan Manhattan	
9	Keyhole	
10	Oakland	
11	Sedona	
11	Michigan	
12	Glendale	
13	Baltimore	
•••••		
UNE	DERMOUNT SINKS	
15	Atlantic Kube	
16	Atlantic Quad	
17	Atlantic Classic	

LCE	IOLIC CIVIVO
IGEN	NOUS SINKS
19	Magma
19	Amethyst
20	Paragon
GRA	NITE SINKS
22	Cubix Gemini
22	Cubix
23	Lunar

FIRE	-CLAY CERAMIC SINKS
25	Nevada
25	Rustique Single Bowls
26	Portland
27	Classic Belfast
27	Double Bowl Belfast

TAPS	S / MYSPA & WASTE KITS
29	Taps
32	MySpa & Spa Filter Taps
32	Waste Disposal Units
SPE	CIFICATIONS
34	Specifications



Our Stainless Steel Features

All Rangemaster inset stainless steel sinks are manufactured with a new Micro-Sheen™ finish featuring a hard wearing etched Rangemaster logo, and are framed within a subtle ground-edge trim to stand proud in your kitchen. This exquisite finish is complemented by the practicality of automatically applied sealant and pre-fitted clips for ease when installing.



Fitted Clips & Seals

Rangemaster stainless steel inset sinks have fitted clips and seals reducing installation time and ensure a perfect, water tight contact with the work surface.



Sink & Tap Warranty

As the largest sink manufacturer in the UK and a renowned name within kitchen appliances, Rangemaster is confident that all its products are high quality and built to last, however we recognise the importance for all our customers to have that extra peace of mind, offering parts warranties on all our sink and tap products.



STAINLESS STEEL SINKS



GRANITE SINKS



TAPS AND MYSPA



IGNEOUS SINKS



FIRE-CLAY CERAMIC



Our Commitment to the Environment

It is testament to our reliability, consistency and commitment to the environment that Rangemaster is the proud recipient of double ISO accreditation. BS EN ISO 9001 certifies that Rangemaster products are designed and manufactured to an internationally recognised quality management system, while BS EN ISO 14001 acknowledges our commitment to continually improving environmental performance by adopting an approved environmental management system.











Designed to blend effortlessly into the heart of the modern family kitchen, a closer inspection of a Rangemaster stainless steel sink also reveals a real eye for design. Stain resistant, hard wearing and easy to clean, of course. Yet also with a stylish, seam-free appearance and inner strength, resulting from advanced manufacturing techniques.

SENATOR SN9951 Specification: Overall Size: 990 x 525 Main Bowl Size: 500 x 400 Handed Finish: Brushed • Waste Kit: Included Min Base Unit: 600 SENATOR SN9952 / Specification: • Overall Size: 990 x 525 Main Bowl Size: 340 x 400Second Bowl Size: 180 x 400 • Handed Finish: Brushed Waste Kit: Included Min Base Unit: 600

Senator Available as single & 1.5 bowl

The products in the Senator range have zero radius bowls and flat, sloped drainers for the ultimate geometric design. Manufactured from 1.2mm stainless steel with a continuous brushed finish, the Senator will fit into any contemporary kitchen.



Tap Shown Above: TMX1BF/-Brushed Finish

Arlington Available as single & 1.5 bowl

KA20 Draining Basket

- Stainless steel

Embracing the trend for all things geometric, the Arlington consists of 1.5 bowls, featuring stylish square wastes and a smooth drainer, for a bold but streamlined addition to a contemporary kitchen scheme. Manufactured from high grade stainless steel, with an enhanced Micro-Sheen™ finish and ground edge trim.



$\textbf{Accessories Available} \ (to \ buy \ your \ accessories \ visit \ www.rangemastersinks.co.uk) :$

KA21 Worktop Saver

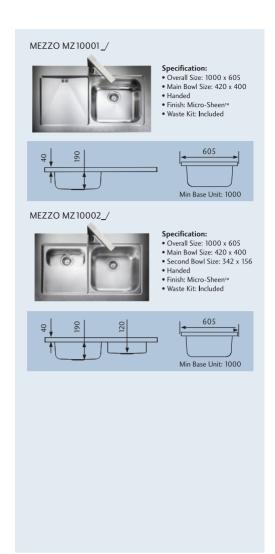
- Glass

KA09 Strainer Bowl

- Stainless steel







Mezzo Available as single & 1.5 bowl SIT-ON SINK

The Mezzo sink from Rangemaster is a 1 metre long work station manufactured from high grade 1.2mm, 18/10 stainless steel. The Mezzo has been designed to provide an effective food preparation area as well as providing large, deep bowls. Mezzo is a real style statement in any kitchen.







Specification:

Overall Size: 985 x 508

Main Bowl Size: 350 x 420

• Second Bowl Size: 156 x 342

Chicago Available as 1.5 bowl

Chicago is a stylish stainless steel sink with an attractive curvaceous drainer pattern. Manufactured from high grade 18/10 stainless steel with an attractive soft brushed Micro-Sheen™ finish, the Chicago consists of a large main bowl with a versatile half bowl, and useful additional waste feature in the draining area.







CHICAGO CG9852_/

$\begin{picture}(200,0) \put(0,0){\line(0,0){190}} \put(0,0){\line(0,0){19$







KA10 Chopping Board - Bamboo



KA28 Strainer Bowl - Stainless steel

MANHATTAN MN10101_/ Specification: Overall Size: 1010 x 515 Main Bowl Size: 400 x 420 Handed Finish: Micro-Sheen with ground edge finish Waste Kit: Included 1010 Min Base Unit: 600 MANHATTAN MN10102 / Specification: Overall Size: 1010 x 515 Main Bowl Size: 350 x 420 Second Bowl Size: 156 x 342 • Finish: Micro-Sheen with ground edge finish Waste Kit: Included Min Base Unit: 600 MANHATTAN MN10105/ Specification: • Overall Size: 1010 x 515 Main Bowl Size: 400 x 420 Second Bowl Size: 400 x 420 • Finish: Micro-Sheen™ with ground edge finish Waste Kit: Included Min Base Unit: 1000

Manhattan Available as single, 1.5 & double bowl

The Manhattan combines fantastic good looks with universal appeal. Designed to perfectly complement any kitchen scheme, this stainless steel sink is slightly larger than our other inset sinks. It is immensely practical and hard-working, with a recessed drainer preventing water spillage and low profile edges providing a flush, hygienic appearance.






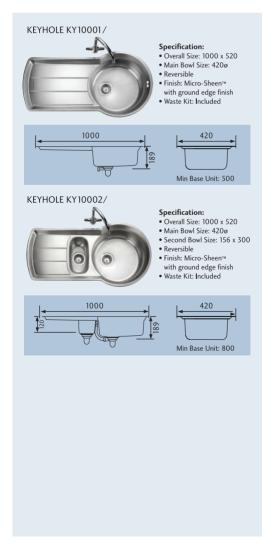


Keyhole Available as single & 1.5 bowl

Modern, innovative and beautifully understated, the Keyhole is a truly unique concept in sink design – an example of form and function in perfect harmony. Its large, round bowl is ideal for rinsing large pans and woks, while a deep, recessed drainer provides useful additional space for food preparation. The recess also ensures no water spillage when you're draining larger items.







OAKLAND OL9851_/ Specification: Overall Size: 985 x 508 Main Bowl Size: 450 x 420 • Handed Finish: Micro-Sheen™ with ground edge finish Waste Kit: Included Min Base Unit: 600 OAKLAND OL9852_/ Specification: Overall Size: 985 x 508 Main Bowl Size: 360 x 424 Second Bowl Size: 156 x 342 • Handed Finish: Micro-Sheen™ with ground edge finish Waste Kit: Included Min Base Unit: 600

Oakland Available as single & 1.5 bowl

The Oakland sink is a modern twist on a classic design. Offering a sleek and contemporary look, with a lustrous Micro-Sheen™ finish, the Oakland range includes a single bowl and 1.5 bowl version - a perfect solution whatever style of kitchen you choose, however big your family.







- Stainless steel





KA28 Strainer Bowl - Stainless steel





SEDONA SD9851 Specification: • Overall Size: 985 x 508 Main Bowl Size: 400 x 420 • Reversible • Finish: Micro-Sheen with ground edge finish Waste Kit: Included Min Base Unit: 600 SEDONA SD9852/ Specification: • Overall Size: 985 x 508 • Main Bowl Size: 350 x 420 Second Bowl Size: 156 x 342 Reversible Finish: Micro-Sheen with ground edge finish Waste Kit: Included Min Base Unit: 600

Sedona Available as single & 1.5 bowl

When practical design is more important than state-of-the-art styling, the 18/10 stainless steel Sedona is the ultimate choice for any kitchen scheme. With large 1.0 or 1.5 welded bowls, it comes with circular basket strainer wastes and our Micro-Sheen™ finish for a sparkling sink that's easy to clean.





Michigan

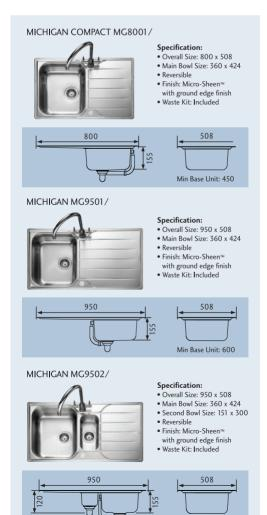
Available as single compact, single & 1.5 bowl

Made from high-grade 18/10 stainless steel, this range comprises a compact 1.0 bowl, 1.0 bowl and 1.5 bowl sizes to suit all cabinetry designs. Each sink comes with our shiny $\label{eq:micro-Sheen} \mbox{Micro-Sheen} \mbox{\footnote{$^{\top}$}} \mbox{ finish, ground edge rim, etched logo, full waste kit with basket strainer}$ wastes and circular overflow.









Min Base Unit: 600

Specification: Overall Size: 950 x 508 A main Bowl Size: 360 x 424 Reversible Finish: Micro-Sheen™ with ground edge finish Waste Kit: Included Specification: Overall Size: 950 x 508 Main Bowl Size: 360 x 424 Second Bowl Size: 360 x 424 Reversible Finish: Micro-Sheen™ with ground edge finish Waste Kit: Included Specification: Overall Size: 950 x 508 Main Bowl Size: 360 x 424 Second Bowl Size: 156 x 342 Reversible Finish: Micro-Sheen™ with ground edge finish Waste Kit: Included

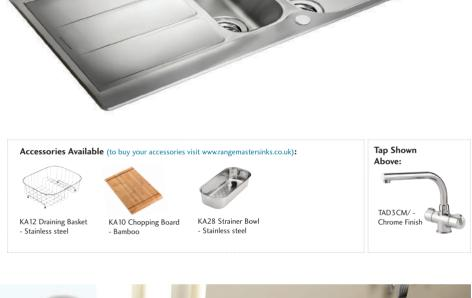


Manufactured from high grade stainless steel, the Glendale promises to be practical and

hard working, with a 25 year warranty as standard. Offering the flexibility of a single bowl or 1.5 bowl option, the drainer takes on a bold linear design which is easy to clean and

Glendale Available as single & 1.5 bowl

sits perfectly within a range of kitchen styles.





BALTIMORE COMPACT BL8001/ Specification: • Overall Size: 800 x 508 • Main Bowl Size: 340 x 424 Reversible Finish: Micro-Sheen™ with ground edge finish • Waste Kit: Included Min Base Unit: 450 BALTIMORE BL9501/ Specification: • Overall Size: 950 x 508 • Main Bowl Size: 420 x 400 • Reversible • Finish: Micro-Sheen with ground edge finish • Waste Kit: Included 508 Min Base Unit: 600 BALTIMORE BL9502/ Specification: • Overall Size: 950 x 508 • Main Bowl Size: 340 x 410 • Second Bowl Size: 175 x 320 • Reversible Finish: Micro-Sheen™ with ground edge finish Waste Kit: Included 508

Min Base Unit: 600

Baltimore

Available as single compact, single & 1.5 bowl

Flexible in form and function, the Baltimore family includes compact, standard single bowl and 1.5 bowl variants. Utilising a stylish "sun burst" design drainer and manufactured from high grade stainless steel with ground edge trim, the Baltimore collection hosts three quality sinks which are at home in either contemporary or traditional kitchens.





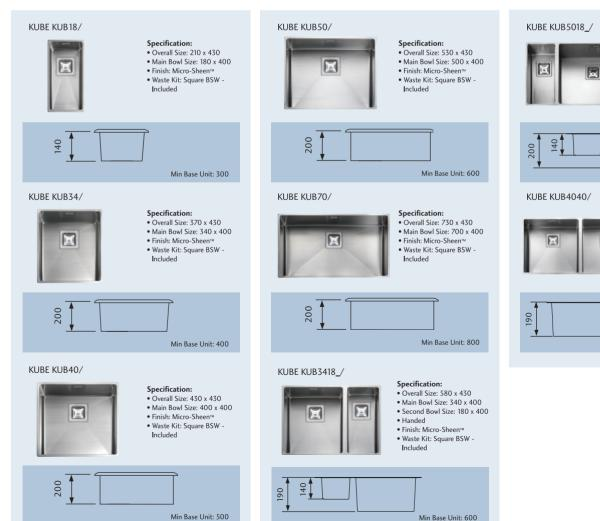


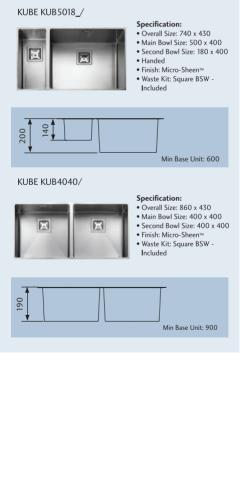
For a more discreet presence, Rangemaster offers a vast range of undermount bowls, comprising an eclectic mix of single, 1.5 and double bowl variants. Available in three radii options the range covers curvaceous bowls and distinguished geometric effect corners to complement the tone of your kitchen.

Atlantic Kube 10mm corner radius

With a dramatic 10mm radii defining the corners to this bowl type, the Kube undermount creates a geometric effect which will sit perfectly within streamlined cabinetry. Featuring a modern square waste and overflow, this range is available in a mix of single, 1.5 and double bowl configurations.







Min Base Unit: 600

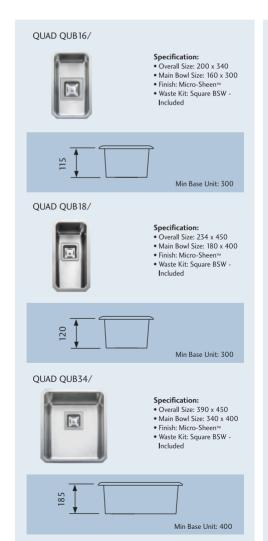
Atlantic Quad 25mm corner radius

The Quad undermount range features more distinct lines than the classic undermount, with a 25mm radius in the bowl corners. Made from high grade stainless steel, the Quad bowls feature a square waste and overflow to suit more contemporary kitchen schemes, and come in a variety of configurations to suit your needs.

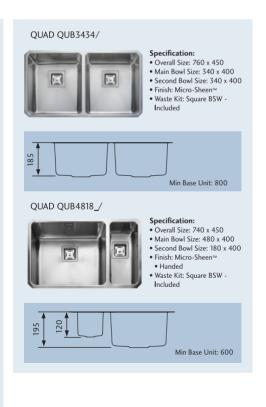












Atlantic Classic

The Classic undermounts have an elegant curvature to the bowls, creating a discreet sink solution suited to any kitchen scheme. Flexibility is also at the forefront of Rangemaster's undermount sinks, with the option of combining different bowl sizes to suit, in addition to both handed and reversible multiple bowl options. All come with a basket strainer waste provided, and a 25 year warranty.



CLASSIC UB45/

Accessories Available:

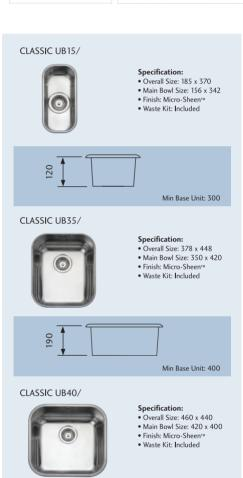




KA28 Strainer Bowl - Stainless steel

KA12 Draining Basket - Stainless steel





Min Base Unit: 500

Min Base Unit: 600

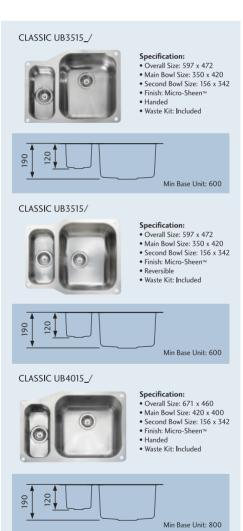
Specification:

Overall Size: 490 x 460

Main Bowl Size: 450 x 420

Finish: Micro-Sheen™

Waste Kit: Included









A Rangemaster sink will always be borne of a designer's expertise. Our granite range also has its roots in material innovation. Technically advanced polymers, such as Neostone and Metallix, are not only durable, scratch and impact-resistant, but are also easily wiped clean and heat resistant to 230°C, coping effortlessly with searing pans, hot liquids and practically all household chemicals.

Igneous, an impenetrable material has been used to create three designs in three popular colours. This impervious solution has been designed to withstand the toughest kitchen conditions.

MAGMA MAG1051/ Specification: • Overall Size: 1000 x 500 • Main Bowl Size: 483 x 423 Reversible Finish: Igneous Waste Kit: Included Min Base Unit: 600 MAGMA MAG1052/ Specification: Overall Size: 1000 x 500 Main Bowl Size: 343 x 423 • Second Bowl Size: 120 x 315 • Reversible Finish: Igneous Min Base Unit: 600 Colours Available in three attractive colours. AS SN STONE ASH CRYSTAL

Magma Available as single & 1.5 bowl

Step up to the water-saving benefits of Magma, which sports an innovative stepped bowl design that takes moments to fill, yet leaves plenty of room for pots and pans. You'll also love its smooth, sculptural profile, with elegant fluted drainer and crisp stainless steel overflow. Also available in a 1.5 bowl non-stepped version.











Amethyst

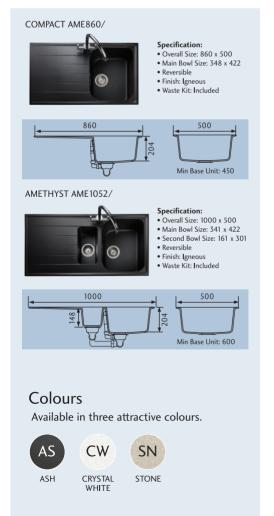
Available as single compact & 1.5 bowl

The modern classic lines of this elegant duo will look equally at home in a contemporary or traditional kitchen. Choose the more compact single bowl model if you're pushed for space or spread out with the 1.5 bowl model, complete with generous draining area.









PARAGON PAR3115/



- Specification:

 Overall Size: 550 x 430

 Main Bowl Size: 310 x 370

 Second Bowl Size: 152 x 370

- Right Hand Only
 Finish: Igneous
 Waste Kit: Included



Min Base Unit: 600

Colours

Available in three attractive colours.



ASH





CRYSTAL WHITE

STONE

Paragon Available as 1.5 bowl

Go under-mounted for a sleek, seamless worksurface and enjoy all the advantages of a durable 1.5 bowl sink with deep granite bowls. Boasting a modern geometric design, our Paragon sink is the ideal match for composite worksurfaces and fits neatly within a standard 60cm-wide cabinet.



Accessories Available (to buy your accessories visit www.rangemastersinks.co.uk):







KA15 Glass Worktop Saver - 20mm Worktop







Igneous Sink Features

Constructed from a patented formula of 80% quartz – the toughest element of granite – and high-grade acrylic, our new Igneous sink collection is literally rock solid. Impervious to knocks and scratches, it's UV stable for a fade-free finish and has high-intensity colour running through its very core. Cleaning is a dream thanks to Igneous' natural antibacterial surface that repels microbes and stains. There are three distinctive designs to choose from, Magma, Amethyst and Paragon, each presented in a trio of style-led shades.

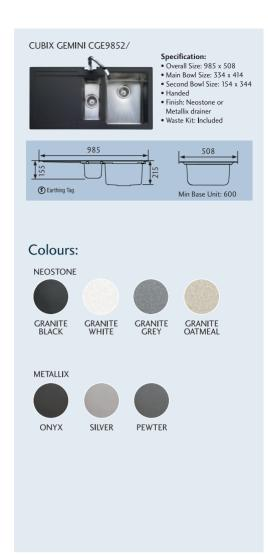


Easy to clean

An ultra fine structure creates a smooth surface, this means that dirt particles have nowhere to hide, making it easy to clean and more stain resistant.

Extremely tough & scratch proof

Made from up to 80% quartz, thus creating a durable product that will stand the test of time.



Cubix Gemini Available as 1.5 bowl

Rangemaster's Cubix Gemini sink design allows you to enjoy hardwearing stainless steel in the most hardworking area of your sink – the bowls – while the element that's most visible

- the drainer - can be co-ordinated to your kitchen colour scheme.







Cubix Available as 1.5 bowl

The Cubix offers a striking contemporary design with solid, practical appeal. Incorporating a large main bowl, handy second bowl and a deep drainer, the Cubix sink is ideal as a food preparation area or as a washing up station.





KA37 Draining Basket - Stainless steel



KA04 Worktop saver KA05 Strainer Bowl - Glass - Stainless steel





Tap Shown Above:

TAC3CM/-

Chrome Finish

Specification: Overall Size: 985 x 508 Main Bowl Size: 345 x 430 Second Bowl Size: 160 x 430 Reversible Finish: Neostone or Metallix Waste Kit: Included Colours: NEOSTONE GRANITE BLACK GRANITE GRANITE GRANITE GRANITE GREY GANITE GRANITE GRANITE GRANITE GREY OATMEAL METALLIX ONYX SILVER PEWTER

Lunar Available as 1.5 bowl

Enjoy the softly curved features of the Lunar sink, which boasts a spacious 1.5 bowls, the Lunar is made from a high quality synthetic material that's incredibly robust. Its minimalist draining area is precisely angled to carry away water with ease, while its curvaceous bowls are easier to clean than angular alternatives as there are no tight corners to harbour food debris.









Constructed from ceramic, fired at extremely high temperatures, Rangemaster fire-clay ceramic sinks provide superior strength and look stunning with a high gloss finish and are renowned for being hygienic and incredibly easy to clean.

Specification: Overall Size: 1010 x 510 Main Bowl Size: 470 x 340 Reversible Waste Kit: WKIT15/* Specification: Overall Size: 1010 x 510 Min Base Unit: 600 NEVADA CNV2_/ Specification: Overall Size: 1010 x 510 Main Bowl Size: 350 x 340 Reversible Finish: Fire-Clay Ceramic Waste Kit: WKIT22/*

Nevada Available as single & 1.5 bowl in white or black

The Nevada collection offers a unique blend of ceramic durability and ultra contemporary styling. Made from high quality fire-clay and glazed to a rich silky lustre, the Nevada is a joy to live with. With sleek bowls and a deep recessed drainer the sink is easy to clean and extremely hard wearing. Available in single bowl and 1.5 bowl configurations, the Nevada is available in contrasting black or white.








Rustique Single Bowls

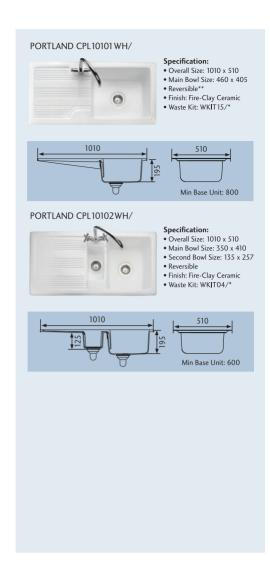
Rustique catches the morning light – and the eye. These ceramic single bowls are destined to become a firm favourite with their superior strength and high gloss finish. Offering a modern or farmhouse feel, these sinks are beautifully easy to clean and can be fitted as either an inset or undermount sink.











Portland Available as single & 1.5 bowl

Designed to sit elegantly within a variety of kitchen schemes, the charming Portland fire-clay ceramic sink bears a smooth, high gloss finish, being both easy to clean and extremely durable. A choice of single bowl or 1.5 bowl variants offers flexibility to suit your everyday use.







KA12 Draining Basket - Stainless steel





CLASSIC BELFAST CCBL595WH/ Specification: Overall Size: 595 x 455 Bowl Size: 535 x 395 Reversible Finish: Fire-Clay Ceramic Waste Kit: WKIT13/*

Classic Belfast

There's very little that captures the true essence of a traditional British kitchen quite like a Belfast sink. Sometimes referred to as the butler sink, the large solid design typifies the very heart of the home. Finished in a high lustre white gloss, complete with a traditionally styled weir waste overflow.







Double Bowl Belfast


Embrace the classic good looks of a Belfast-style sink. Made from high-grade fire-clay ceramic with ultra smooth surfaces throughout, the Double Bowl Belfast boasts extra large deep bowls - perfect for washing trays and pans that won't fit in the dishwasher.





KA12 Draining Basket









Taps, Myspa & Waste Disposal Units

Rangemaster taps are the result of precision engineering and elegant styling. Each tap is designed to function impeccably and co-ordinate perfectly with Rangemaster's sink collection. Add a touch of aesthetic appeal to your kitchen by choosing from a wide selection of traditional and contemporary styles and a choice of finishes.

































BELFAST TRADITIONAL

TBL1CM/ Chrome

TBL1BF/ Brushed Finish



AQUATREND BLACK
TRE1BLCM/ Chrome

TRE1BLBF/ Brushed

























TRADITIONAL BELFAST BRIDGE MIXER


TBL3CM/Chrome WH - White Handles

BL - Black Handles

CM - Chrome Handles

TBL3BF/ Brushed Finish





TSN1BF/ Brushed



Easy to install using push-fit connectors, MySpa consists of a simple 'on-off' diverter switch which can be located in place of your sink's tap-hole stopper or in the worksurface. When the diverter is turned to 'on', the mains water will be redirected through a specialist filter cartridge located neatly under the sink, which removes all additives such as chlorine to create refreshing, clear water direct from your tap. Turn it back to 'off' and the water will return to the unfiltered mains supply for washing dishes etc.



Spa Filter Taps & Myspa

- Inexpensive to buy and maintain.
- Filter cartridges are easy to replace.
- Offers tasty, eco-friendly and inexpensive drinking water quite literally 'on-tap'.

Reducing the impurities found in regular tap water, Rangemaster's filter tap co-ordinates with a water filter under the sink for pure tasting water. Simply pull the coldlever forward for mains water and back for filtered water.





Waste Disposal Units

Rangemaster's range of waste disposers are clean, hygienic and easy to use. All units have a lifetime corrosion guarantee and contain Bio Shield, where disposers are treated with an antimicrobial agent moulded into the casing providing protection against odour causing bacterial growth. Available in four different sizes each model is easy and fast to install and can be fitted with only a standard mains connection.

High Efficiency Permanent Magnet Motor

A permanent magnetic (PM) motor has a high speed (2600 r.p.m) and torque is attained eliminating most potential jams. Combine this with the design of the grinding chamber and faster grinding times are attained, using less electricity and water.

Lightweight Compact Design

PM motors are more compact and lighter (even though more powerful) than units that use induction motors, allowing more space under the kitchen

Handles all types of waste

Most food stuffs can be placed into the disposer. Rangemaster waste disposers can take the following and more: tea bags, small bones, fish heads, fish bones, egg

shells, corn cobs, fruit pips, vegetable scraps, grapefruit halves, melon rinds and nut shells to name but a few.

Removable splashguards

Easily removable splashguard keeps ground food inside the unit. Being removable means cleaning is easy, reducing odours.

Plumb-easy mounting system

The plumb-easy mounting system means no special tools are required, making it extremely easy to install.

High quality components

Corrosion can cause leaks and jams, all our models have stainless steel grinding chambers (turntable, swivel impellers and grind ring). For further peace of mind we offer a lifetime guarantee against corrosion.










NB. These are not compatible with our square waste sink models. Always check with the sink supplier when fitting a waste disposal unit with a ceramic sink.

Rangemaster Quality

Our sink and tap collection is renowned for its durable build and high quality. We're proud to say that the majority of our sinks are made in the UK at our factory in Long Eaton. All of our sinks have a stylish appearance and inner strength resulting from advanced manufacturing techniques. Thanks to our exceptional standards we can offer a 5 year warranty on all of our taps and up to 25 years on many of our sinks.



Sink Accessories

To further your level of personal choice, we have developed an extensive collection of accessories to complement your sink and surround. From draining baskets to food preparation boards, accessories can be bought online or from your local Rangemaster sink stockist.

www.rangemastersinks.co.uk





Tap-it is an online tool from Rangemaster that enables you to choose different combinations of sinks and taps and visualise exactly how they would look when placed together. Tap-it allows you to 'mix and match' products from the Rangemaster sink and tap collection at the click of a button, until you find the perfect match for your kitchen.

www.rangemastersinks.co.uk



Stainless Steel Sinks

	Senator SN9951_/	Senator SN9952_/	Arlington AR9851_/	Arlington AR9852_/	Mezzo MZ10001_/	Mezzo MZ10002_/	Chicago CG9852_/	Manhattan MN10101_/
Drainer Position	Handed	Handed	Handed	Handed	Handed	Handed	Handed	Handed
No. of Bowls	1	1 ½	1	1 ½	1	1 ½	1 ½	1
Min Base Unit	600	600	600	600	1000	1000	600	600
Overall Length	990	990	985	985	1000	1000	985	1010
Overall Width	525	525	508	508	605	605	508	515
Cutout Size Length	970	970	965	965	-	-	965	990
Cutout Size Width	505	505	488	488	-	-	488	495
Main Bowl Length	500	340	450	340	420	420	350	400
Main Bowl Width	400	400	420	420	400	400	420	420
Main Bowl Depth	195	195	190	190	190	190	190	190
Second Bowl Length	-	180	-	350	-	342	156	-
Second Bowl Width	-	400	-	160	-	156	342	-
Second Bowl Depth	-	136	-	130	-	120	120	-
Material	18/10 SS	18/10 SS	18/10 SS	18/10 SS	18/10 SS	18/10 SS	18/10 SS	18/10 SS
Gauge mm	1.2	1.2	0.9	0.9	1.2	1.2	0.9	0.9
Finish Drainer	Brushed	Brushed	Micro-Sheen	Micro-Sheen	Micro-Sheen	Micro-Sheen	Micro-Sheen	Micro-Sheen
Finish Bowl	Brushed	Brushed	Micro-Sheen	Micro-Sheen	Micro-Sheen	Micro-Sheen	Micro-Sheen	Micro-Sheen
Waste Size mm	90 square	90 square	90 square	90 square	89	2 x 89	2 x 89	89
Waste Kit	BSW	BSW	BSW	BSW	BSW	BSW	BSW	BSW
Tap Hole Size ø mm	1 x 35	1 x 35	1 x 35	1 x 35	1 x 35	1 x 35	1 x 35	1 x 35
Guarantee (Years)	25	25	25	25	25	25	25	25

	Manhattan MN10102_/	Manhattan MN10105/	Keyhole KY10001/	Keyhole KY10002/	Oakland OL9851_/	Oakland OL9852_/	Sedona SD9851/	Sedona SD9852/
Drainer Position	Handed	N/A	Reversible	Reversible	Handed	Handed	Reversible	Reversible
No. of Bowls	1 ½	2	1	1 ½	1	1 ½	1	1 ½
Min Base Unit	600	1000	500	800	600	600	600	600
Overall Length	1010	1010	1000	1000	985	985	985	985
Overall Width	515	515	520	520	508	508	508	508
Cutout Size Length	990	990	980	980	965	965	965	965
Cutout Size Width	495	495	500	500	488	488	488	488
Main Bowl Length	350	400	420ø	420ø	450	360	400	350
Main Bowl Width	420	420	420ø	420ø	420	424	420	420
Main Bowl Depth	190	190	189	189	190	170	190	190
Second Bowl Length	156	400	-	156	-	156	-	156
Second Bowl Width	342	420	-	300	-	342	-	342
Second Bowl Depth	120	190	-	115	-	120	-	120
Material	18/10 SS	18/10 SS	18/10 SS	18/10 SS	18/10 SS	18/10 SS	18/10 SS	18/10 SS
Gauge mm	0.9	0.9	0.9	0.9	0.9	0.9		
Finish Drainer	Micro-Sheen	Micro-Sheen	Micro-Sheen	Micro-Sheen	Micro-Sheen	Micro-Sheen	Micro-Sheen	Micro-Sheen
Finish Bowl	Micro-Sheen	Micro-Sheen	Micro-Sheen	Micro-Sheen	Micro-Sheen	Micro-Sheen	Micro-Sheen	Micro-Sheen
Waste Size mm	2 x 89	2 x 89	89	2 x 89	89	2 x 89	2 x 89	2 x 89
Waste Kit	BSW	BSW	BSW	BSW	BSW	BSW	BSW	BSW
Tap Hole Size ø mm	1 x 35	1 x 35	-	-	1 x 35	1 x 35	1 x 35	1 x 35
Guarantee (Years)	25	25	25	25	25	25	25	25

	Michigan MG8001/	Michigan MG9501/	Michigan MG9502/	Glend GL950		Glendale GL9502/		Baltimore BL8001/	Baltimor BL9501,		Baltimore BL9502/
Drainer Position	Reversible	Reversible	Reversible	Revers	ible	Reversible	П	Reversible	Reversibl	e	Reversible
No. of Bowls	1	1	1 ½	1		1 ½		1	1		1 ½
Min Base Unit	500	500	600	500)	600		450	600		600
Overall Length	800	950	950	950)	950		800	950		950
Overall Width	508	508	508	508	3	508		508	508		508
Cutout Size Length	780	930	930	930)	930		780	930		930
Cutout Size Width	488	488	488	488	3	488		488	488		488
Main Bowl Length	360	360	360	360)	360		340	420		340
Main Bowl Width	424	424	424	424	1	424		424	400		410
Main Bowl Depth	155	155	155	155	5	155		150	160		160
Second Bowl Length	-	-	151	-		156		-	-		175
Second Bowl Width	-	-	300	-		342		-	-		320
Second Bowl Depth	-	-	120	-		120		-	-		80
Material	18/10 SS	18/10 SS	18/10 SS	18/10	SS	18/10 SS		18/10 SS	18/10 S	S	18/10 SS
Gauge mm	0.7	0.7	0.7	0.7	7	0.7		0.7	0.7		0.8
Finish Drainer	Micro-Sheen	Micro-Sheen	Micro-Sheen	Micro-S	heen	Micro-Sheen		Micro-Sheen	Micro-She	en	Micro-Sheen
Finish Bowl	Micro-Sheen	Micro-Sheen	Micro-Sheen	Micro-S	heen	Micro-Sheen		Micro-Sheen	Micro-She	en	Micro-Sheen
Waste Size mm	1 x 89	1 x 89	1 x 89	89		2 x 89		89	89		2 x 89
Waste Kit	BSW	BSW	BSW	BSV	V	BSW		BSW	BSW		BSW
Tap Hole Size ø mm	1 x 35	1 x 35	1 x 35	1 x 3	35	1 x 35		1 x 35	1 x 35		1 x 35
Guarantee (Years)	25	25	25	25		25		25	25		25

Kube Undermount Sinks

	Kube KUB18/	Kube KUB34/	Kube KUB40/	Kube KUB50/	Kube KUB70/	Kube KUB3418_/	Kube KUB4040/	Kube KUB5018_/
Drainer Position	-	-	-	-	-	Handed	-	Handed
No. of Bowls	1	1	1	1	1	1 ½	2	1 ½
Min Base Unit	300	400	500	600	800	600	900	800
Overall Length	210	370	430	530	730	580	860	740
Overall Width	430	430	430	430	430	430	430	430
Cutout Size Length	-	-	-	-	-	-	-	-
Cutout Size Width	-	-	-	-	-	-	-	-
Main Bowl Length	180	340	400	500	700	340	400	500
Main Bowl Width	400	400	400	400	400	400	400	400
Main Bowl Depth	140	200	200	200	200	200	200	200
Second Bowl Length	-	-	-	-	-	180	400	180
Second Bowl Width	-	-	-	-	-	400	400	400
Second Bowl Depth	-	-	-	-	-	140	200	140
Material	18/10 SS	18/10 SS	18/10 SS					
Gauge mm	1.0	1.0	1.0	1.0	1.2	1.0	1.0	1.0
Finish Drainer	Micro-Sheen	Micro-Sheen	Micro-Sheen	Micro-Sheen	Micro-Sheen	Micro-Sheen	Micro-Sheen	Micro-Sheen
Finish Bowl	Micro-Sheen	Micro-Sheen	Micro-Sheen	Micro-Sheen	Micro-Sheen	Micro-Sheen	Micro-Sheen	Micro-Sheen
Waste Size mm	90 Square	90 Square	90 Square					
Waste Kit	BSW	BSW	BSW	BSW	BSW	BSW	BSW	BSW
Tap Hole Size ø mm	-	-	-	-	-	-	-	-
Guarantee (Years)	25	25	25	25	25	25	25	25

Quad Undermount Sinks

	Quad QUB16/	Quad QUB18/	Quad QUB34/	Quad QUB48/	Quad QUB3416_/	Quad QUB3418_/	Quad QUB3434/	Quad QUB4818_/
Drainer Position	-	-	-	-	Handed	Handed	-	Handed
No. of Bowls	1	1	1	1	1 ½	1 ½	2	1 ½
Min Base Unit	300	300	400	600	600	600	800	800
Overall Length	200	234	390	530	580	600	760	740
Overall Width	340	450	450	450	450	450	450	450
Cutout Size Length	-	-	-	-	-	-	-	-
Cutout Size Width	-	-	-	-	-	-	-	-
Main Bowl Length	160	180	340	480	340	340	340	480
Main Bowl Width	300	400	400	400	400	400	400	400
Main Bowl Depth	115	120	185	195	185	180	185	195
Second Bowl Length	-	-	-	-	160	180	340	180
Second Bowl Width	-	-	-	-	300	400	400	400
Second Bowl Depth	-	-	-	-	115	120	185	120
Material	18/10 SS	18/10 SS	18/10 SS	18/10 SS				
Gauge mm	0.8	0.8	0.8	0.8	0.8	0.8	0.8	0.8
Finish Drainer	Micro-Sheen	Micro-Sheen	Micro-Sheen	Micro-Sheen	Micro-Sheen	Micro-Sheen	Micro-Sheen	Micro-Sheen
Finish Bowl	Micro-Sheen	Micro-Sheen	Micro-Sheen	Micro-Sheen	Micro-Sheen	Micro-Sheen	Micro-Sheen	Micro-Sheen
Waste Size mm	90 Square	90 Square	90 Square	90 Square				
Waste Kit	BSW	BSW	BSW	BSW	BSW	BSW	BSW	BSW
Tap Hole Size ø mm	-	-	-	-	-	-	-	-
Guarantee (Years)	25	25	25	25	25	25	25	25

Classic Undermount Sinks

	Classic UB15/	Classic UB35/	Classic UB40/	Classic UB45/	Classic UB3515_/	Classic UB4015_/	Classic UB3535/	Classic UB4035/	Classic UB4040/
Drainer Position	-	-	-	-	Reversible or Handed	Handed	-	-	-
No. of Bowls	1	1	1	1	1 ½	1 ½	2	1 3/4	2
Min Base Unit	300	400	500	600	600	800	800	1000	1000
Overall Length	185	378	460	490	597	671	787	945	945
Overall Width	370	448	440	460	472	460	472	460	460
Cutout Size Length	-	-	-	-	-	-	-	-	-
Cutout Size Width	-	-	-	-	-	-	-	-	-
Main Bowl Length	156	350	420	450	350	420	350	420	420
Main Bowl Width	342	420	400	420	420	400	420	400	400
Main Bowl Depth	120	190	190	190	190	190	190	190	190
Second Bowl Length	-	-	-	-	156	156	350	420	420
Second Bowl Width	-	-	-	-	342	342	420	350	400
Second Bowl Depth	-	-	-	-	120	120	190	190	190
Material	18/10 SS	18/10 SS	18/10 SS	18/10 SS	18/10 SS				
Gauge mm	0.8	0.8	0.9	0.9	0.9	0.9	0.9	0.9	0.9
Finish Drainer	Micro-Sheen	Micro-Sheen	Micro-Sheen	Micro-Sheen	Micro-Sheen	Micro-Sheen	Micro-Sheen	Micro-Sheen	Micro-Sheen
Finish Bowl	Micro-Sheen	Micro-Sheen	Micro-Sheen	Micro-Sheen	Micro-Sheen	Micro-Sheen	Micro-Sheen	Micro-Sheen	Micro-Sheen
Waste Size mm	89	89	89	89	2 x 89	2 x 89	2 x 89	2 x 89	2 x 89
Waste Kit	BSW	BSW	BSW	BSW	BSW	BSW	BSW	BSW	BSW
Tap Hole Size ø mm	-	-	-	-	-	-	-	-	-
Guarantee (Years)	25	25	25	25	25	25	25	25	25

Granite & Igneous Sinks

	Cubix Gemini CGE9852_/	Cubix CX9852/	Lunar LU9852/	Magma MAG1051/	Magma MAG1052/	Amethyst AME860/	Amethyst AME1052/	Paragon PAR3115/
Drainer Position	Handed	Reversible	Reversible	Reversible	Reversible	Reversible	Reversible	Right Hand Only
No. of Bowls	1 ½	1 ½	1 ½	1	1 ½	1	1 1/2	1 ½
Min Base Unit	600	600	600	600	600	450	600	600
Overall Length	985	985	985	1000	1000	860	1000	550
Overall Width	508	508	508	500	500	500	500	430
Cutout Size Length	964	965	964	980	980	840	980	520
Cutout Size Width	487	488	487	480	480	480	480	400
Main Bowl Length	334	347	345	483	343	348	341	310
Main Bowl Width	414	397	430	500	500	500	500	370
Main Bowl Depth	190	180	180	225	210	204	204	200
Second Bowl Length	154	156	160	-	120	-	161	152
Second Bowl Width	344	320	430	-	315	-	301	370
Second Bowl Depth	130	146	110	-	138	-	148	130
Material	Metallix Neostone 18/10 SS	Metallix Neostone	Metallix Neostone	Igneous	Igneous	Igneous	Igneous	Igneous
Gauge	0.9	-	-	-	-	-	-	-
Finish Drainer	Granite	Granite	Granite	-	-	-	-	-
Finish Bowl	Micro-Sheen	Granite	Granite	-	-	-	-	-
Waste Size mm	2 x 89	2 x 89	2 x 89	1 x 90	1 x 90, 1 x 70	1 x 90	2 x 90	2 x 90
Waste Kit	BSW	BSW	BSW	BSW	BSW	BSW	BSW	BSW
Tap Hole Size ø mm	1 x 35	1 x 35	1 x 35	-	-	-	-	-
Guarantee (Years)	20	20	20	25	25	25	25	25

Fire-Clay Ceramic Sinks

	Nevada CNV1BL/	Nevada CNV1WH/	Nevada CNV2BL/	Nevada CNV2WH/	Portland CPL10101 WH/	Portland CPL10102WH/	Rustique CRUB4825WH/	Rustique CRUB4648WH/	Classic Belfast CCBL595WH/	DB Belfast CDB800WH/
Drainer Position	Reversible	Reversible	Reversible	Reversible	Reversible	Reversible	-	-	-	-
No. of Bowls	1	1	1 ½	1 ½	1	1 ½	1	1	1	2
Min Base Unit	600	600	600	600	800	600	300	500	600	800
Overall Length	1010	1010	1010	1010	1010	1010	475	475	595	800
Overall Width	510	510	510	510	510	510	250	450	455	490
Cutout Size Length	990	990	990	990	990	990	-	-	-	-
Cutout Size Width	490	490	490	490	490	490	-	-	-	-
Main Bowl Length	470	470	350	350	460	350	405	405	535	445
Main Bowl Width	340	340	340	340	405	410	180	380	395	360
Main Bowl Depth	185	185	190	190	195	195	155	215	220	185-195
Second Bowl Length	-	-	140	140	-	135	-	-	-	445
Second Bowl Width	-	-	340	340	-	257	-	-	-	360
Second Bowl Depth	-	-	89	89	-	125	-	-	-	185-195
Material	Fire-clay	Fire-clay	Fire-clay	Fire-clay	Fire-clay	Fire-clay	Fire-clay	Fire-clay	Fire-clay	Fire-clay
Gauge	-	-	-	-	-	-	-	-	-	-
Finish Drainer	Black	White	Black	White	White	White	White	White	White	White
Finish Bowl	Black	White	Black	White	White	White	White	White	White	White
Waste Size mm	89	89	2 x 89	2 x 89	89	2 x 89	89	89	89	2 x 89
Waste Kit	BSW	BSW	BSW	BSW	BSW	BSW	BSW	BSW	BSW	BSW
Tap Hole Size ø mm	-	-	-	-	-		-	-	-	
Guarantee (Years)	10	10	10	10	10	10	10	10	10	10

Taps

	Aquavibe TVB1_/	Aquadisc 3 TAD3_/	Aquaflow TAF1 CM/	Modern Bridge TBL2CM/	Monorise TMR1_/	Aquaclassic 2 TAC2_/	Aquadisc 1 TAD1 CM/	Aquamode 1 TAE1_/	Trad. Bridge TBL3_/	Aquavogue TVO1_/
Minimum Pressure (bar)	0.5	0.2	0.2	0.1	0.5	0.3	0.3	0.3	0.3	0.3
Maximum Pressure (bar)	5.5	5.5	5.5	5.5	5.5	5.5	5.5	5.5	5.5	5.5
Overall Tap Height (mm)	287	210	163	370	363	359	278	353	355	398
Spout Exit Reach (mm)	214	210	230	215	194	190	193	190	192	216
Spout Exit Height (mm)	247	185	140	245	233	229	245	222	243	272
	Aquatrend TRE1 /	Cruciform TCF2_/	Ellipse TEP1_/	Aquaclassic 3 TAC3_/	Aquaflow 4 TAF4CM/	Aquaspray 3 TAS3CM/	Belfast Trad. TBL1_/	Monoglide TMG1CM/	Aquapro TAP1_/	Quad. SL TQSL1_/
Minimum Pressure (bar)	0.3	0.3	0.6	0.3	0.4	1.5	0.1	0.4	0.5	0.5
Maximum Pressure (bar)	5.5	5.5	5.5	5.5	5.5	5.5	5.5	5.5	5.5	5.5
Overall Tap Height (mm)	379	392	277	380	168	180	368	370	285	317
Spout Exit Reach (mm)	216	216	185	216	200	200	190	225	210	219
Spout Exit Height (mm)	253	265	210	254	128	120	260	235	250	297
	Quad. Cont.	Q. Monobloc	Q. Monostem 2	Metrix	Aspire	Aspire Single Lever	Pro Spray	Aquaclassic Spa	Cruciform Spa	Bari Single Lever
	TQC1_/	TQM1_/	TMO2_/	TMX1_/	TAI1_/	TAI1SL_/	TPR1CM/	TSA4_/	TSA5_/	TBA1SL_/
Minimum Pressure (bar)	0.4	M0.5	0.5	0.5	0.4	0.75	1.5	0.2	0.2	1.25
Maximum Pressure (bar)	5.5	5.5	5.5	5.5	5.5	5.5	5.5	5.5	5.5	5.5
Overall Tap Height (mm)	291	335	275	263	365	343	535	392	392	445
Spout Exit Reach (mm)	219	200	206	220	231	191	184	216	216	220
Spout Exit Height (mm)	271	230	250	243	230	236	225	265	265	207
	Mini Pro TMP1_/	Aquatrend Spring TRE1 SPRCM/	Belfast Monobloc Single Lever TBM1SLCM/	Vertex Black TVX1BLCM/	Aquatrend Single Lever Pull Out TRE1 SLPO_/	Aquatrend Pull Out TRE1PO_/	Aquatrend Black TRE1BL_/	Aquadisc 5 Pull Out TAD5POCM/	Belfast Monobloc TBM1CM/	Vertex TVX1_/
Minimum Pressure (bar)	0.75	0.5	0.6	0.4	1.5	1.5	0.3	0.75	0.3	0.4
Maximum Pressure (bar)	5.5	5.5	5.5	5.5	5.5	5.5	5.5	5.5	5.5	5.5
Overall Tap Height (mm)	454	528	390	389	390	388	379	275	343	389
Spout Exit Reach (mm)	230	188	216	216	220	220	216	218	193	216
Spout Exit Height (mm)	211	200	264	263	205	203	253	244	232	263
	Aquatrend Single Lever TRE1SL_/	Parma TPM1_/	Aquadisc 5 TAD5_/	Salorno TSN1CM/						
Minimum Pressure (bar)	0.4	0.3	0.3	0.4	_					
Maximum Pressure (bar)	5.5	5.5	5.5	5.5	_					
Overall Tap Height (mm)	390	389	277	232	_					
Spout Exit Reach (mm)	216	216	212	207						
Spout Exit Height (mm)	264	263	247	203	_					

Rangemaster is Britain's best loved range cooker brand. We made the world's first range cooker in 1830 on the very same site in Royal Leamington Spa where we continue to design and manufacture all our products. Our range cookers are at the heart of more homes than any other, helping to create memorable family moments. As Britain's No.1 cooker manufacturer, we're a pivotal part of everyday life. Rangemaster cookers are really the essential ingredient to a perfect kitchen.



Built from experience







Visit www.rangemaster.co.uk



Clarence Street Royal Leamington Spa Warwickshire CV31 2AD England

Consumer Services: +44 (0)800 804 6261 or 0370 789 5107 from a mobile. Fax: +44 (0)1926 450526

E-mail: consumers@agarangemaster.co.uk

www.rangemastersinks.co.uk

For Trade Enquiries Tel: +44 (0)115 946 4000 Fax: +44 (0)115 973 6602 E-mail: tradesales@agarangemaster.co.uk

Registered in England and Wales. Registration No. 354715 Registered Office: Juno Drive, Leamington Spa, Warwickshire, CV31 3RG

