

## LIEBHERR

Quality, Design and Innovation



#### **Know-how that matters!**

Liebherr-Hausgeräte has specialised in developing and manufacturing first class refrigerators and freezers of premium quality and cutting edge design for 60 years. Innovative ideas are constantly added to the products for enhancing freshness, improving ease-of-use and saving even more energy to raise customer product value.

#### **Premium product quality**

To ensure the renowned Liebherr quality, only first class components are used. For example, accurate electronic control systems are used in conjunction with optimised refrigeration components. During the manufacturing process the appliances undergo comprehensive testing and inspection to ensure perfect workmanship and flawless functionality. This means Liebherr appliances have a long service life.

#### **Innovative ideas**

Liebherr appliances boast a compelling array of innovative ideas. Take, for example, the freestanding Premium appliances with the electronic control system and user-friendly Touch feature, or the PremiumPlus models with the innovative LED lighting, convenient IceMaker with TwistTray, or GlassLine shelves for versatile use.

#### Classical design

The combination of classical, timeless design with high quality materials like glass and stainless steel makes Liebherr appliances the focal point in any kitchen.

friendly



design process. In keeping with this ethos, Liebherr uses high quality components for its appliances to provide long and safe operation and top energy efficiency. All plastics are marked for recycling. The manufacturing processes are also geared to efficient use of resources. To give one example: the heat naturally generated during manufacture of the appliances is recycled as heating energy. Further, all Liebherr production sites are certified to the international quality standard ISO 9001, and to the international environmental management standard ISO 14001.



#### **Energy Saving Trust Recommended**



By deploying state-of-the-art, precision electronics combined with finely tuned, highly efficient refrigeration systems, Liebherr offers a wide range of energy saving appliances. All the product groups feature models securing great savings in the top energy efficiency classes. Only the most energy-efficient products carry the Energy Saving Trust Recommended label, making it quick and easy to find products that will cost you less to run, contribute to savings on your energy bill and help you protect the environment.

#### **BioFresh - proven to** be healthier



BioFresh guarantees the perfect climate for extra long freshness. A temperature slightly above 0°C and ideal air humidity maintain the delicate aroma and appetising appearance of fruit and vegetables, meat, fish and milk products significantly longer than in a standard refrigerator.

#### NoFrost - professional quality freezing performance



The NoFrost system from Liebherr provides rapid, fan-assisted, frost-free freezing for the safe, long-term storage of food. The NoFrost technology creates a much larger storage capacity and keeps the freezer constantly frost-free to make defrosting a thing of the past.

#### **Perfect climate** for fine wines



Liebherr's wine storage cabinets and multi-temperature wine cabinets are designed specifically to store wine in its optimum environment. These appliances feature state-of-the-art electronic control systems, special vibration free compressors and a host of features such as tinted glazed doors, FreshAir activated charcoal filters or stable, hand crafted wooden shelves on telescopic rails.

#### **Awards given** to the range

The outstanding product and design quality of Liebherr appliances is confirmed time and time again by independent institutions. The Plus X Awards recognized Liebherr as 'Specialist Trade Brand of the Year 2012' and 'Most Innovative Brand 2013'. In 2013, several models received the GDC's 'Interior Innovation Award' and the 'Kitchen Innovation Award'. In addition, Liebherr appliances are regular winners of 'reddot design award' for the large food storage centres CBNes 6256 and SBSes 7165.













### Innovative ideas combined with outstanding design and superior quality

#### **Super savings in energy consumption**

Many Liebherr fridges and freezers come in the best energy efficiency classes A++ and A+++ and are therefore the top energy savers in any home.

Using state-of-the-art electronic control units in conjunction with optimised refrigerating systems has achieved a further significant reduction in energy consumption in comparison with previous economical models.

Only the most energy-efficient products carry the **Energy Saving Trust Recommended** label, making it quick and easy to find products that will cost you less to run, contribute to savings on your energy bill and help you protect the environment.





Certification mark

## 20% more energy efficient than the level required for A+++\*



#### Ultra-energy-efficient highlights

The fridge-freezers CBP 4043 and CBPesf 4043, which already fall into best energy efficiency class, are now about 20% more energy efficient than the base level required for class A+++. Liebherr is setting new standards again.

\* Energy efficiency index 20% below (EEI 17.6) the level required (EEI 22) for energy efficiency class A+++ according to Delegated Regulation (EU) 1060/2010



**BioFresh appliances** 



Fridge-freezers



Top mount fridge-freezers 26



Upright fridges 32



Table-height fridges



Food storage centres



Upright freezers



Chest freezers



Wine and Lifestyle 74



Accessoires





The **BioFresh** drawers extend on smooth running **telescopic rails**. The drawers are integrated almost flush into the fridge compartment and can be pulled out and removed with a door opening angle of 90°.



In the **PremiumPlus appliances** the BioFresh compartments have **LED lighting**, ensuring an ideal, clear view of the food stored inside. The LED lighting is elegantly integrated into the side wall for a flush finish.



The **humidity control plates** allow the humidity to be set individually in both compartments, enabling each one to be used as a HydroSafe or as a DrySafe.



**DrySafe** – for fish, meat and dairy products



**HydroSafe** – for fruit and vegetables, adjustable humidity level



## BioFresh — Maximising the life of fresh produce

Creative cooking with family and friends is a new trend in modern cuisine. And nowadays enjoying healthy meals is simple to achieve as fresh food provides all the vitamins, mineral nutrients and trace elements our bodies need everyday. It is important not only to buy really fresh food, but also to ensure it's perfectly stored at home. Since not all types of food need the same temperature and humidity conditions, Liebherr has come up with the additional temperature zone — BioFresh — where many types of food can be kept fresh significantly longer than in a traditional refrigerator compartment.



In the **BioFresh compartments** food retains its healthy vitamins, aroma and appetising appearance significantly longer than in a conventional fridge. Through its advanced technology the temperature is accurately kept at just above 0°C.

Each drawer can be used individually and provides ideal humidity — **HydroSafes** with high humidity or **DrySafes** with low humidity — for a versatile storage solution.

#### BioFresh - Take a fresh look at healthy eating

Liebherr's BioFresh technology gives your quality of life a decisive boost by keeping your food significantly longer than in a conventional fridge compartment.



Salad + 8 days



Prawns + 1 day



 $\textbf{Raspberries} \ + 2 \ \text{days}$ 



**Artichokes** + 7 days



**Grapes** + 17 days



Carrots + 30 days



Asparagus+ 8 days



Apple + 30 days

At a temperature of just above 0°C, the humidity of both drawers can be Fresh set for DrySafe or HydroSafe use. The low humidity for the **DrySafe** is ideal

for storing meat, fish and dairy products. Fruit and vegetables are best kept in the HydroSafe with a high level of humidity.



The BioFresh-Plus technology provides yet more flexibility for tailored storage. The separate BioFresh-Plus electronic control system allows the temperature in the top drawer to be lowered to -2°C for storing fish. Together with the DrySafe setting, fish is kept fresh even longer.



Exotic fruits find ideal storage conditions in the top adjustable safe at +6°C and a high level of humidity.



In the PremiumPlus appliances the BioFresh compartments have LED lighting, ensuring an ideal, clear view of the food stored inside. The LED lighting is elegantly integrated into the side wall for a flush finish.







The HomeDialog system allows you to control a NoFrost premium freezer from the LCD display pane

in your fridge-freezer. Interconnection is possible with the Power-Line Module, available as a chargable optional extra (HomeDialog-ready). The only requirement is that both appliances are connected by the same electrical ring main.



The electronic LCD display is an innovative design feature. Clear menu navigation and a

Touch-electronic control system provides yet more information for tailored storage conditions. The **Touch-electronic navigation** ensures easy selection and use of the numerous control functions.



The **SoftSystem** feature provides added safety and convenience. Integrated in the door, the SoftSystem

cushions movement when the door is closed. This SoftSystem ensures that the door closes gently even when fully loaded. The door closes automatically from an opening angle of approximately 45°.

#### Electronic control system

- · LCD display in door with LCD Touch-electronic
- · DuoCooling: Separate temperature regulation for refrigerator compartment and freezer compartment
- Automatic SuperCool function
- · Automatic SuperFrost function, quantity-controlled
- · Visual and audible warning signal in case of malfunction
- · Audible door alarm
- · HomeDialog system
- · Control lamps for mains, alarm, SuperCool, SuperFrost, FrostControl, child lock and holiday

#### Fridge compartment

- · Automatic defrosting
- · Forced air cooling with fan
- · GlassLine storage shelves 1 sectioned, with slide under half shelf option
- · Premium GlassLine door racks with bottle and can
- · Smooth, easy-to-clean compartment liner with elegant holding columns for rearrangement of the glass shelves
- · LED light columns
- · Integrated bottle shelf
- · Rearrangeable, removable Vario boxes
- Egg tray

#### BioFresh compartment

- · Automatic defrosting, forced air cooling
- · BioFresh-Plus, adjustable temperature range
- · LED interior light
- · Pull-out BioFresh safes mounted on telescopic rails with flexible humidity control for use as DrySafes or HydroSafes for longer freshness of fruit, vegetables, meat and dairy products

#### Freezer compartment

- NoFrost: Automatic defrosting
- · Forced air cooling
- · FrostSafe system with completely enclosed, transparent drawers
- · VarioSpace: removable drawers and intervening glass shelves
- · IceMaker with fixed water connection 3/4"

#### Features

- · SwingLine design
- · Stainless steel slimline door handles with integrated opening mechanism
- · SoftSystem: cushioned door closure
- · Suitable for installation in a row of kitchen units through front ventilation
- · Height-adjustable feet at the front, transport castors and transport handles at the back
- Reversible doors





Total net capacity Fridge compartment Including BioFresh compartment Freezer compartment

Energy efficiency class energy cons. in 365 days/24 h

Exterior dimensions in cm (h/w/d)

Adjustable cooling circuits

Door/Side walls





241 litre

81 litre 85 litre

(A\*\* 264/0.723 kWh 1

201.1/60/63 1 2 - DuoCooling

Stainless steel with SmartSteel/stainless steel

1 To achieve the indicated energy consumption level, the wall spacers provided with the appliance must be used. These increase the appliance depth by approximately 3.5 cm. If the wall spacers are not used, the appliance will remain fully functional, but will have a slightly higher energy consumption level.

#### **BioFresh fridge-freezers**

#### Electronic control system with Premium models

- · MagicEye Touch-electronic control with digital temperature display
- · DuoCooling: Separate temperature regulation for refrigerator compartment and freezer compartment
- Automatic SuperCool function
- Automatic SuperFrost function, quantity-controlled
- · Visual and audible warning signal in case of malfunction
- · Audible door alarm
- HomeDialog-ready
- Control lamps for mains, alarm, SuperCool, SuperFrost, FrostControl, child lock and holiday mode

#### **Electronic control system with Comfort models**

- · DuoCooling: Separate temperature regulation for
- malfunction
- · Audible door alarm
- · Control lamps for mains, alarm and SuperFrost

#### Fridge compartment

- · Automatic defrosting
- · GlassLine storage shelves 1 sectioned, with slide under half shelf option
- · Premium GlassLine door racks with bottle and can
- · Comfort GlassLine door racks with bottle and can holders with Comfort models
- · Smooth, easy-to-clean compartment liner with
- · LED ceiling light
- (except CBNesf 5133)
- · Rearrangeable, removable Vario boxes

#### BioFresh compartment

- · Pull-out BioFresh safes mounted on telescopic rails
- · DrySafe for fish, meat and dairy products
- · HydroSafe for fruit and vegetables, adjustable

#### Freezer compartment

- · NoFrost: Automatic defrosting (except CBP(esf) models)
- · SmartFrost: Easy defrosting with smooth and easy-to-clean interior with CBP(esf) models
- Forced air cooling
- · FrostSafe system with completely enclosed, transparent drawers
- · VarioSpace: removable drawers and intervening glass shelves
- Ice cube tray

#### Features

- · SwingLine design (except CBNPqb 3956)
- · Slimline door handles with integrated opening mechanism (except CBNPqb 3956)
- · Recessed grip with CBNPqb 3956
- · SoftSystem: cushioned door closure with CBNPqb 3956
- · Suitable for installation in a row of kitchen units through front ventilation
- · Height-adjustable feet at the front, transport castors and transport handles at the back
- Reversible doors



Featuring a glass front in cool white or elegant black, the GlassEdition appliances are the highlight

of any kitchen. The handle is incorporated at the side of the appliance for full visual impact of the glass front and for complementing the design scheme of handle-free ktichens. The glass is scratch-resisitant.



Liebherr raises the standards in energy efficiency: by saving approx. 20% more energy

than the upper threshold of the current highest energy efficiency rating of A+++. Liebherr show this energy class as A+++ /-20%.



The **LED** ceiling light creates a high-class lighting ambience within the refrigerator. Its

beautifully designed, space-efficient housing is centrally positioned to provide even illumination.

#### · MagicEye control with LED temperature display

- refrigerator compartment and freezer compartment · Automatic SuperFrost function, time-controlled
- · Visual and audible warning signal in case of

- · Forced air cooling with fan
- holders with Premium models
- columns for rearrangement of the glass shelves
- · Integrated bottle shelf for versatile use
- with CBNPab 3956
- Egg tray

- · Automatic defrosting, forced air cooling

- humidity level











#### **BioFresh fridge-freezers**

Total net capacity Fridge compartment Including BioFresh compartment Freezer compartment Energy efficiency class energy cons. in 365 days/24 h

Exterior dimensions in cm (h/w/d) Adjustable cooling circuits

Door/Side walls

Climate rating

#### CBNPgb 3956 Premium













#### **CBNPes 3756** Premium



### CBPesf 4043 Comfort











248 litre	306 litre	208 litre	205 litre	205 litre
86 litre	107 litre	67 litre	67 litre	67 litre
89 litre	115 litre	89 litre	87 litre	87 litre
<b>A</b> <sup>++</sup> 270/0.738 kWh ¹	<b>A</b> <sup>++</sup> 305/0.835 kWh <sup>1</sup>	<a>A<sup>™</sup> 171 / 0.466 kWh <sup>1</sup></a>	<b>A</b> <sup>***</sup> 130/0.355 kWh ¹	<b>△A</b> <sup>++</sup> 242/0.662 kWh <sup>1</sup>
SN-T	SN-T	SN-T	SN-T	SN-T
201.1/60/65 1	202/75/63 1	201.1/60/63 1	201.1/60/63 1	201.1/60/63 1
2 - DuoCooling	2 - DuoCooling	2 - DuoCooling	2 - DuoCooling	2 - DuoCooling
Glass front black/silver	Stainless steel with SmartSteel/silver	Stainless steel with SmartSteel/stainless steel	Stainless steel with SmartSteel/silver	white/white

#### **BioFresh refrigerators**



With **BioFresh** food retains its healthy vitamins, aroma and appetising appearance significantly longer than in a conventional fridge. Through its advanced technology the temperature is accurately kept at just above 0°C. Each drawer can be used individually and provides ideal humidity — **HydroSafes** with high humidity or **DrySafes** with low humidity.



The elegant, high precision **MagicEye** control unit featuring the innovative **Touch-electronic control** concept ensures that the selected temperatures are kept to the exact degree required. The Touch-electronic panel makes the control of all the functions easy and convenient to use.



Nearly all the stainless steel doors come with a SmartSteel surface. **SmartSteel** significantly reduces the visibility of finger marks and thanks to the high-quality finish of the stainless steel, is very easy-to-clean and far more scratch-resistant.



#### Electronic control system

- MagicEye Touch-electronic control with digital temperature display with KBes 4260
- MagicEye control with LED temperature display with KB 4210
- · Automatic SuperCool function
- · Audible door alarm
- · HomeDialog-ready with KBes 4260
- · Control lamps for mains, alarm and SuperCool

#### Fridge compartment

- · Automatic defrosting
- · Forced air cooling with fan
- GlassLine storage shelves 1 sectioned, with slide under half shelf option
- Premium GlassLine door racks with bottle and can holders with KBes 4260
- Comfort GlassLine door racks with bottle and can holders with KB 4210
- Smooth, easy-to-clean compartment liner with columns for rearrangement of the glass shelves
- · LED ceiling light
- Integrated bottle shelf for versatile use with KBes 4260
- Rearrangeable, removable Vario boxes with KBes 4260
- Egg tray

#### BioFresh compartment

- · Automatic defrosting, forced air cooling
- Pull-out BioFresh safes mounted on telescopic rails
- · DrySafe for fish, meat and dairy products
- HydroSafe for fruit and vegetables, adjustable humidity level

#### Features

- · SwingLine design
- Slimline door handle with integrated opening mechanism
- Suitable for installation in a row of kitchen units through front ventilation
- Height-adjustable feet at the front, transport castors and transport handles at the back
- Reversible doors

Dual purpose storage with the **integrated glass shelf** and bottle shelf. One conveniently stores

beneath the other when not in use. When using the bottle shelf, move the door rack upwards allowing taller bottles to be stored.



The high performance forced air system ensures rapid cooling of food and an even temperature

throughout the entire internal space. Door contact switches turn off the fan when the door is opened, which saves valuable energy and prevents warmer external air from entering the refrigerator.





#### **BioFresh refrigerators**

Total net capacity Fridge compartment
Including BioFresh compartment
Energy efficiency class energy cons. in 365 days/24 h
Climate rating
Exterior dimensions in cm (h/w/d)
Adjustable cooling circuits
Door/Side walls



Premium	KB 4210 Comfort
Name Dising county	fresh A+
	264 litro

358 litre	364 litre
117 litre	117 litre
⟨ <u>A**</u> 133/0.364 kWh ¹	(A) 170/0.465 kWh
SN-T	SN-T
185.2/60/63 <sup>1</sup>	185.2/60/63
1	1
Stainless steel with SmartSteel/stainless steel	white/white

<sup>1</sup> To achieve the indicated energy consumption level, the wall spacers provided with the appliance must be used. These increase the appliance depth by approximately 3.5 cm. If the wall spacers are not used, the appliance will remain fully functional, but will have a slightly higher energy consumption level.

#### **NoFrost fridge-freezers**

#### Electronic control system

- · MagicEye with LED temperature display
- · DuoCooling: Separate temperature regulation for refrigerator and freezer compartment
- · Automatic SuperFrost function, time-controlled
- · Visual and audible warning signal in case of malfunction
- · Audible door alarm
- · Control lamps for mains, alarm, SuperFrost

#### Fridge compartment

- Automatic defrosting
- · Forced air cooling with fan
- · GlassLine storage shelves 1 sectioned, with slide under half shelf option
- · Smooth, easy-to-clean compartment liner with columns for rearrangement of the glass shelves
- · Comfort GlassLine door racks with bottle and can holders
- · LED ceiling light (except CNsl 3033)
- · LED lighting with CNsI 3033
- · Fruit and vegetables bins, with pull-out roller system (except CNsI 3033)
- · Fruit and vegetables bins with CNsl 3033
- · Bottle shelf
- · Egg tray

#### Freezer compartment

- · NoFrost: Automatic defrosting
- · Forced air cooling
- · FrostSafe system with completely enclosed, transparent drawers
- · VarioSpace: removable drawers and intervening glass shelves
- · Ice cube tray

#### Features

- · SwingLine design
- · Slimline door handles with integrated opening
- · Suitable for installation in a row of kitchen units through front ventilation
- · Height-adjustable feet at the front, transport castors and transport handles at the back
- · Reversible doors





#### NoFrost

The NoFrost system from Liebherr provides rapid, fan-assisted, frost-free

freezing for the safe, long-term storage of food. The NoFrost technology creates a much larger storage capacity and keeps the freezer constantly frost-free to make defrosting a thing of the past.



The transparent vegetable bins running on rollers are designed to provide a clear view of the stored

food – sliding out effortlessly on the roller system.



The bottle shelf is a practical and elegant solution for storing drinks. As many as five bottles can

be chilled and stored neatly.







#### **NoFrost fridge-freezers**

Total net capacity Fridge compartment Freezer compartment

Energy efficiency class energy cons. in 365 days/24 h Climate rating

Exterior dimensions in cm (h/w/d) Adjustable cooling circuits

Door/Side walls

Also available as

CNesf 5113 Comfort



338 litre 115 litre **A** 371/1.016 kWh SN-T 202/75/63 2 - DuoCooling Stainless steel with SmartSteel/silver CN 5113 in white/white

CNP 3913 Comfort

231 litre

123 litre

201.1/60/63 1

2 - DuoCooling

white/white

SN-T

(A\*\* 269/0.735 kWh 1



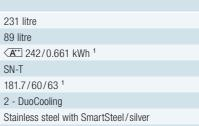






CNPesf 3913 in Stainless steel with SmartSteel/silver CNP 3513 in white/white





CNsl 3033 Comfort

	197 litre
	79 litre
	<
	SN-ST
	180/55/62.9
	2 - DuoCooling
er	silver/silver

1 To achieve the indicated energy consumption level, the wall spacers provided with the appliance must be used. These increase the appliance depth by approximately 3.5 cm. If the wall spacers are not used, the appliance will remain fully functional, but will have a slightly higher energy consumption level.







Type/model numbers	CBNPes 3967 PremiumPlus	CBNPgb 3956 Premium	CBNPes 3756 Premium	CBNesf 5133 Comfort	CBPesf 4043 Comfort	CBP 4013 Comfort	KBes 4260 Premium	KB 4210 Comfort
	FieliliuliiFlus	Fieliliulii	Fieliliulii	Connort	Connort	Connort	FIEIIIIIIII	GUIIIUIT
Madel electification 1	10	10	10	10	10	10	10	10
Model classification <sup>1</sup>	10 (A**) 2	10 (A**) 2	10 (A***) 2	10 (A**) 2	10 (A***) 2	(A**) 2	10 A** 2	10 (A*)
Energy efficiency class	264/0.723 kWh <sup>2</sup>			305/0.835 kWh <sup>2</sup>	_	242/0.662 kWh <sup>2</sup>		
Energy consum. in 365 days/24 h <sup>3</sup>						292 litre	358 litre	364 litre
Total net capacity	326 litre	337 litre	297 litre	421 litre	292 litre		358 litre	364 litre
Fridge compartment	241 litre	248 litre	208 litre	306 litre	205 litre	205 litre		117 litre
Including BioFresh compartment	81 litre	86 litre	67 litre	107 litre	67 litre	67 litre	117 litre	117 IIIIe
Freezer compartment	85 litre	89 litre	89 litre	115 litre	87 litre	87 litre		
Star coding <sup>4</sup>	****	****	****	****	****	****		
Storage time during malfunctions	30 h	30 h	30 h	30 h	46 h	33 h		
Freezing capacity in 24 hours	16 kg	16 kg	16 kg	14 kg	12 kg	14 kg		
Climate rating <sup>5</sup>	SN-T	SN-T	SN-T	SN-T	SN-T	SN-T	SN-T	SN-T
Noise level	41 dB(A)	41 dB(A)	40 dB(A)	42 dB(A)	39 dB(A)	41 dB(A)	41 dB(A)	42 dB(A)
Voltage	220-240V~	220-240V~	220-240V~	220-240V~	220-240V~	220-240V~	220-240V~	220-240V~
Connection rating	1.4 A	1.4 A	1.4 A	1.0 A	1.4 A	1.4 A	1.2 A	1.2 A
Fridge compartment								
Defrosting	Automatic	Automatic	Automatic	Automatic	Automatic	Automatic	Automatic	Automatic
Forced air system	•	•	•	•	•	•	•	•
Interior light	LED-light columns	LED ceiling light	LED ceiling light	LED ceiling light	LED ceiling light	LED ceiling light	LED ceiling light	LED ceiling light
BioFresh-Safes	2	2	2	2	2	2	3	3
BioFresh-Plus, adjustable	•							
BioFresh light	LED							
Bottle shelf	for variable use	for variable use	for variable use		for variable use	for variable use	for variable use	
GlassLine Door interior	Premium	Premium	Premium	Comfort	Comfort	Comfort	Premium	Comfort
VarioBoxes	•	•					•	
Freezer compartment								
NoFrost/SmartFrost	NoFrost	NoFrost	NoFrost	NoFrost	SmartFrost	SmartFrost		
Defrosting	Automatic	Automatic	Automatic	Automatic	Manual	Manual		
Cold storage accumulators	2	2	2					
IceMaker <sup>6</sup>	fixed water							
	connection 3/4"							
Ice cube capacity in 24 hours	0.8 kg							
Ice cube stock	1.5 kg							
Dimensions	Ü							
Height/Width	201.1/60 cm	201.1/60 cm	201.1/60 cm	202/75 cm	201.1/60 cm	201.1/60 cm	185.2/60 cm	185.2/60 cm
Depth incl. distance from wall	63 cm <sup>2</sup>	65 cm <sup>2</sup>	63 cm <sup>2</sup>	63 cm <sup>2</sup>	63 cm <sup>2</sup>	63 cm <sup>2</sup>	63 cm <sup>2</sup>	63 cm
Features								
Interface	HomeDialog	HomeDialog-ready	HomeDialog-ready				HomeDialog-ready	
SoftSystem/SmartSteel	• / •	• / –	-/ •	-/•	-/•	-/-	-/•	-/-
Design	SwingLine	GlassEdition	SwingLine	SwingLine	SwingLine	SwingLine	SwingLine	SwingLine
Accessories (see page 80–83)	03, 05, 06, 16, 17, 18				01, 05	01, 05	01, 16, 17, 19	O1
Accessories (see page 80-83)	US, US, UB, 10, 17, 18	01, 00, 00, 19	01, 05, 06, 16, 17, 19	01,00	01,00	01,00	01, 10, 17, 19	UI



Type/model numbers	CNesf 5113 Comfort	CN 5113 Comfort	CNPesf 3913 Comfort	CNP 3913 Comfort	CNPesf 3513 Comfort	CNP 3513 Comfort	CNsl 3033 Comfort
Model classification <sup>1</sup>	07	07	07	07	07	07	07
Energy efficiency class	(A*)	07 <b>(A</b> ⁺)	(A**) 2	(A <sup>++</sup> ) 2	07 <b>A</b> <sup>++</sup> <sup>2</sup>	07 <b>A</b> <sup>++</sup> <sup>2</sup>	07 <b>△</b>
Energy consum. in 365 days/24 h <sup>3</sup>	371/1.016 kWh	371/1.016 kWh	269/0.735 kWh <sup>2</sup>	269/0.735 kWh <sup>2</sup>	242/0.661 kWh <sup>2</sup>	242/0.661 kWh <sup>2</sup>	271/0.742 kWh
			354 litre	354 litre	320 litre	320 litre	27170.742 KWII 276 litre
Total net capacity	453 litre 338 litre	453 litre			231 litre		197 litre
Fridge compartment		338 litre	231 litre	231 litre		231 litre	
Freezer compartment	115 litre	115 litre	123 litre	123 litre	89 litre	89 litre	79 litre
Star coding <sup>4</sup>	****	****	****	****	****	* * * *	****
Storage time during malfunctions	30 h	30 h	25 h	25 h	25 h	25 h	18 h
Freezing capacity in 24 hours	14 kg	14 kg	16 kg	16 kg	16 kg	16 kg	10 kg
Climate rating <sup>5</sup>	SN-T	SN-T	SN-T	SN-T	SN-T	SN-T	SN-ST
Noise level	42 dB(A)	42 dB(A)	41 dB(A)	41 dB(A)	41 dB(A)	41 dB(A)	42 dB(A)
Voltage	220-240V~	220-240V~	220-240V~	220-240V~	220-240V~	220-240V~	220-240V~
Connection rating	1.0 A	1.0 A	1.4 A	1.4 A	1.4 A	1.4 A	1.0 A
Fridge compartment							
Defrosting	Automatic	Automatic	Automatic	Automatic	Automatic	Automatic	Automatic
Forced air system	•	•	•	•	•	•	•
Interior light	LED ceiling light	LED ceiling light	LED ceiling light	LED ceiling light	LED ceiling light	LED ceiling light	LED
Fruit and vegetable bins	2	2	2	2	2	2	2
running on rollers	•	•	•	•	•	•	_
Bottle shelf	Bottle shelf	Bottle shelf	Bottle shelf	Bottle shelf	Bottle shelf	Bottle shelf	Bottle shelf
GlassLine Door interior	Comfort	Comfort	Comfort	Comfort	Comfort	Comfort	Comfort
Freezer compartment							
NoFrost/SmartFrost	NoFrost	NoFrost	NoFrost	NoFrost	NoFrost	NoFrost	NoFrost
Defrosting	Automatic	Automatic	Automatic	Automatic	Automatic	Automatic	Automatic
Ice cube tray	•	•	•	•	•	•	•
Dimensions							
Height/Width	202/75 cm	202/75 cm	201.1/60 cm	201.1/60 cm	181.7/60 cm	181.7/60 cm	180/55 cm
Depth incl. distance from wall	63 cm	63 cm	63 cm <sup>2</sup>	63 cm <sup>2</sup>	63 cm <sup>2</sup>	63 cm <sup>2</sup>	62.9 cm
Features							
SmartSteel					•		
Design	SwingLine	SwingLine	SwingLine	SwingLine	SwingLine	SwingLine	SwingLine
Design	SwillyLille	SwingLine	SwirigLine	SWINGLINE	SWINGLINE	SWINGLINE	SWINGLINE
Accessories (see page 80–83)	01, 05	01, 05	01, 05, 06	01, 05, 06	01, 05, 06	01, 05, 06	01, 05

1 Model classification 07: Fridge-freezers (4-star freezer compartment)

10: BioFresh fridge-freezer

10: BioFresh refrigerators

2 To achieve the indicated energy consumption level, the wall spacers provided with the appliance must be used. These increase the appliance depth by approximately 3.5 cm. If the wall spacers are not used, the appliance will remain fully functional, but will have a slightly higher energy consumption level.

3 Commission Delegated Regulation (EU) No 1060/2010 5 Climate Ratings: SN +10 °C to +32 °C ST +16 °C to +38 °C

4 \*\*\*\* freezer compartment with -18 °C or colder

N +16 °C to +32 °C T +16 °C to +43 °C


6 IceMaker – automatic ice-cube maker (can be switched off) with fixed water connection 3/4" and solenoid valve (needs to be plumped in)



### **Fridge-freezers**



The MagicEye control keeps the temperature at exactly the level you select. It is simple and convenient to use. The automatic SuperFrost function quickly reduces the temperature to freeze your food while preserving the vitamins.



The **bottle shelf** is a practical and elegant solution for storing drinks. As many as five bottles can be chilled and stored neatly.



Models in the Comfort range now feature Comfort GlassLine: high quality glass shelving for the door interior. Comfort GlassLine comprises a robust satin-finished safety glass shelf, railings and an elegant plastic surround. The can/bottle racks have an adjustable holder for secure storage.



The **LED ceiling light** creates a high-class lighting ambience within the refrigerator. Its beautifully designed, space-efficient housing is centrally positioned to provide a delightfully even illumination.



Nearly all the stainless steel doors come with a **SmartSteel** surface. SmartSteel significantly reduces the visibility of finger marks and thanks to the high-quality finish of the stainless steel, is very easy-to-clean and far more scratch-resistant.



With the **SmartFrost technology**, ice build-up is greatly reduced. This makes defrosting rarely necessary. The interior walls of the freezer compartment are very smooth and easy-to-clean. Freezer drawers and glass shelves made of safety glass can be removed easily.

#### **Fridge-freezers**

#### Electronic control system

- · MagicEye with LED temperature display
- · DuoCooling: Separate temperature regulation for refrigerator and freezer compartment (except CUN 3033)
- · Automatic SuperFrost function, time-controlled
- · Visual and audible warning signal in case of malfunction
- · Audible door alarm with CUN 3033
- · Control lamps for mains, alarm, SuperFrost

#### Fridge compartment

- · Automatic defrosting
- · GlassLine storage shelves 1 sectioned, with slide under half shelf option
- · Comfort GlassLine door racks with bottle and can holders
- · Smooth, easy-to-clean compartment liner with columns for rearrangement of the glass shelves
- · LED ceiling light (except CUN 3033)
- · LED lighting with CUN 3033
- · Fruit and vegetable bins
- · Bottle shelf
- Egg tray

#### Freezer compartment

- · NoFrost: Automatic defrosting with CUN 3033
- · Forced air cooling (except CUN 3033)
- · SmartFrost: Easy defrosting with smooth and easy-to-clean interior with CP(esf) models
- · FrostSafe system with completely enclosed, transparent drawers
- · VarioSpace: removable drawers and intervening glass shelves
- · Ice cube tray

#### Features

- · SwingLine design
- · Slimline door handles with integrated opening mechanism (except CUN 3033)
- · Ergonomic handles (with CUN 3033)
- · Suitable for installation in a row of kitchen units through front ventilation
- · Height-adjustable feet at the front, transport castors and transport handles at the back
- Reversible doors

**Fridge-freezers** 

Also available as





199 litre

79 litre



Total net capacity Fridge compartment Freezer compartment Energy efficiency class energy cons. in 365 days/24 h Climate rating Exterior dimensions in cm (h/w/d) Adjustable cooling circuits Door/Side walls

(A\*) 272/0.743 kWh SN-ST 180/55/62.9 1 white/white



The LED ceiling light creates a high-class lighting ambience within the refrigerator. Its beautifully

designed, space-efficient housing is centrally positioned to provide a delightfully even illumination.



Innovative freezers from Liebherr in a new energysaving dimension: In the best A+++ energy efficiency

class, the appliances are approximately 48% more solution for larger produce. energy efficient than the top limit of class A+.



Freezer drawers and glass shelves can be removed. VarioSpace the practical storage





#### CPesf 4023 Comfort

CP 4023 in white/white

281 litre










233 litre





91 litre 91 litre A\*\* 247/0.674 kWh 1 (A\*\*\* 155/0.422 kWh 1 SN-T SN-T 201.1/60/63.1 1 201.1/60/63.1 1 2 - DuoCooling 2 - DuoCooling Stainless steel with SmartSteel/silver

white/white

191 litre 91 litre A\*\*\* 146/0.399 kWh 1 SN-T 181.7/60/63.1 <sup>1</sup> 2 - DuoCooling white/white

1 To achieve the indicated energy consumption level, the wall spacers provided with the appliance must be used. These increase the appliance depth by approximately 3.5 cm. If the wall spacers are not used, the appliance will remain fully functional, but will have a slightly higher energy consumption level.

#### **SmartFrost fridge-freezers**

#### Mechanic control system

· CoolPlus function

#### Fridge compartment

- · Automatic defrosting
- GlassLine storage shelves 1 sectioned, with slide under half shelf option
- · Comfort GlassLine door racks with bottle and can holders
- · Smooth, easy-to-clean compartment liner with columns for rearrangement of the glass shelves
- · LED lighting
- · Fruit and vegetable bins
- · Bottle shelf (except CUP 2221)
- · Egg tray

#### Freezer compartment

- · SmartFrost: Easy defrosting with smooth and easy-to-clean interior
- · FrostSafe system with completely enclosed, transparent drawers
- · VarioSpace: removable drawers and intervening glass shelves
- · Ice cube tray

#### Features

- · SwingLine design
- · Slimline door handles with integrated opening mechanism (except CUP 3021/2721/2221)
- · Ergonomic handles with CUP 3021/2721/2221
- · Suitable for installation in a row of kitchen units through front ventilation
- · Height-adjustable feet at the front, transport castors and transport handles at the back
- · Reversible doors













Compared to other static freezers, Liebherr's SmartFrost technology freezes food faster, and

reduces ice build-up, making defrosting simpler and quicker. It also provides a more flexible storage area with greater capacity and improved energy consumption for lower running costs.



LED interior light provides optimal illumination of the refrigerator compartment.



Models in the Comfort range now feature Comfort GlassLine: high quality glass shelving for the door

interior. Comfort GlassLine comprises a robust satinfinished safety glass shelf, railings and an elegant plastic surround. The can/bottle racks have an adjustable holder for secure storage.

#### **SmartFrost fridge-freezers**

Total net capacity Fridge compartment
Freezer compartment

Energy efficiency class energy cons. in 365 days/24 h

Climate rating

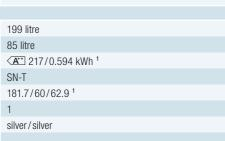
Exterior dimensions in cm (h/w/d)

Adjustable cooling circuits

Door/Side walls

Also available as





CUP 3221 Comfort

199 litre
85 litre
⟨ <u>A**</u> 217/0.594 kWh ¹
SN-T
181.7/60/62.9 <sup>1</sup>
1
white/white



199 litre
85 litre
(AT) 264/0.723 kWh
SN-ST
180/55/62.9
1
white/white

CUPsi 2721 Comfort

Smart Front	A
199 litre	

199 litre	
54 litre	
(A*) 241/0.658 kWh	
SN-ST	
160/55/62.9	
1	
silver/silver	
CUP 2721 in white/white	

CUP 2221 Comfort

142 litre
54 litre
(A) 220/0.601 kWh
SN-ST
136/55/62.9
1
white/white

<sup>1</sup> To achieve the indicated energy consumption level, the wall spacers provided with the appliance must be used. These increase the appliance depth by approximately 3.5 cm. If the wall spacers are not used, the appliance will remain fully functional, but will have a slightly higher energy consumption level.



#### **SmartFrost fridge-freezers**





















Type/model numbers	CUN 3033 Comfort	CPesf 4023 Comfort	CP 4023 Comfort	CP 3813 Comfort	CP 3413 Comfort	CUPsi 3221 Comfort	CUP 3221 Comfort	CUP 3021 Comfort	CUPsl 2721 Comfort	CUP 2721 Comfort	CUP 2221 Comfort
Model classification <sup>1</sup>	07	07	07	07	07	07	07	07	07	07	07
Energy efficiency class	( <u>A</u> *)	<b>△A</b> ** <sup>2</sup>	<b>△A</b> ** <sup>2</sup>	<b>△A</b> **** 2	<b>△A</b> **** 2	<b>(A</b> <sup>++</sup> ) <sup>2</sup>	<b>△A</b> ** ²	( <u>A</u> *)	(AT)	( <u>A</u> *)	(A <sup>*</sup> )
Energy consum. in 365 days/24 h <sup>3</sup>	272/0.743 kWh	247/0.674 kWh <sup>2</sup>	247/0.674 kWh <sup>2</sup>	155/0.422 kWh <sup>2</sup>	146/0.399 kWh <sup>2</sup>	217/0.594 kWh <sup>2</sup>	217/0.594 kWh <sup>2</sup>	264/0.723 kWh	241/0.658 kWh	241/0.658 kWh	220/0.601 kWh
Total net capacity	278 litre	372 litre	372 litre	324 litre	282 litre	284 litre	284 litre	284 litre	253 litre	253 litre	196 litre
Fridge compartment	199 litre	281 litre	281 litre	233 litre	191 litre	199 litre	199 litre	199 litre	199 litre	199 litre	142 litre
Freezer compartment	79 litre	91 litre	91 litre	91 litre	91 litre	85 litre	85 litre	85 litre	54 litre	54 litre	54 litre
Star coding <sup>4</sup>	****	***	****	****	****	****	****	****	****	****	* * * *
Storage time during malfunctions	18 h	25 h	29 h	29 h	29 h	27 h	27 h	27 h	25 h	25 h	25 h
Freezing capacity in 24 hours	10 kg	12 kg	12 kg	12 kg	12 kg	4 kg	4 kg	4 kg	4 kg	4 kg	4 kg
Climate rating <sup>5</sup>	SN-ST	SN-T	SN-T	SN-T	SN-T	SN-T	SN-T	SN-ST	SN-ST	SN-ST	SN-ST
Noise level	44 dB(A)	39 dB(A)	39 dB(A)	38 dB(A)	38 dB(A)	41 dB(A)	41 dB(A)	40 dB(A)	40 dB(A)	40 dB(A)	40 dB(A)
Voltage	220-240V~	220-240V~	220-240V~	220-240V~	220-240V~	220-240V~	220-240V~	220-240V~	220-240V~	220-240V~	220-240V~
Connection rating	1.0 A	1.0 A	1.0 A	1.0 A	1.0 A	1.0 A	1.0 A	1.0 A	1.0 A	1.0 A	1.0 A
Fridge compartment											
Defrosting	Automatic	Automatic	Automatic	Automatic	Automatic	Automatic	Automatic	Automatic	Automatic	Automatic	Automatic
Interior light	LED	LED ceiling light	LED ceiling light	LED ceiling light	LED ceiling light	LED	LED	LED	LED	LED	LED
Bottle shelf	Bottle shelf	Bottle shelf	Bottle shelf	Bottle shelf	Bottle shelf	Bottle shelf	Bottle shelf	Bottle shelf	Bottle shelf	Bottle shelf	
GlassLine Door interior	Comfort	Comfort	Comfort	Comfort	Comfort	Comfort	Comfort	Comfort	Comfort	Comfort	Plastic
Freezer compartment											
NoFrost/SmartFrost	NoFrost	SmartFrost	SmartFrost	SmartFrost	SmartFrost	SmartFrost	SmartFrost	SmartFrost	SmartFrost	SmartFrost	SmartFrost
Defrosting	Automatic	Manual	Manual	Manual	Manual	Manual	Manual	Manual	Manual	Manual	Manual
CoolPlus						•	•	•	•	•	•
Ice cube tray	•	•	•	•	•	•	•	•	•	•	•
Dimensions											
Height/Width	180/55 cm	201.1/60 cm	201.1/60 cm	201.1/60 cm	181.7/60 cm	181.7/60 cm	181.7/60 cm	180/55 cm	160/55 cm	160/55 cm	136/55 cm
Depth incl. distance from wall	62.9 cm	63.1 cm <sup>2</sup>	63.1 cm <sup>2</sup>	63.1 cm <sup>2</sup>	63.1 cm <sup>2</sup>	62.9 cm <sup>2</sup>	62.9 cm <sup>2</sup>	62.9 cm	62.9 cm	62.9 cm	62.9 cm
Features											
Slimline door handles	•	•	•	•	•	•	•	•	•	•	•
with integr. opening mechanism		•	•	•	•	•	•		•		
SmartSteel		•									
Electronic control	•	•	•	•	•						
Design	SwingLine	SwingLine	SwingLine	SwingLine	SwingLine	SwingLine	SwingLine	SwingLine	SwingLine	SwingLine	SwingLine
Ü	, and the second	, and the second				,			· ·	Ü	Ü
Accessories (see page 80–83)	01, 05	01, 05, 06	01, 05, 06	01, 05, 06	01, 05, 06	01, 05	01, 05	01, 05	01, 05	01, 05	01
1.000001100 (000 page 00 00)	01,00	01, 00, 00	01, 00, 00	01, 00, 00	01, 00, 00	01,00	01,00	01,00	01,00	01, 00	O I

<sup>1</sup> Model classification 07: Fridge-freezers (4-star freezer compartment)

5 Climate Ratings: SN +10 °C to +32 °C ST +16 °C to +38 °C **N** +16 °C to +32 °C **T** +16 °C to +43 °C

25

<sup>2</sup> To achieve the indicated energy consumption level, the wall spacers provided with the appliance must be used. These increase the appliance depth by approximately 3.5 cm. If the wall spacers are not used, the appliance will remain fully functional, but will have a slightly higher energy consumption level.

<sup>3</sup> Commission Delegated Regulation (EU) No 1060/2010

<sup>4 \*\*\*\*</sup> freezer compartment with -18 °C or colder

## CTNes 4753 Premium **Top mount NoFrost** fridge-freezer **Total net capacity** Fridge compartment 329 litre Freezer compartment 84 litre Energy efficiency class energy cons. in 365 days/24 h **▲** 339/0.928 kWh SN-T Climate rating Exterior dimensions in cm (h/w/d) 186/75/63 Adjustable cooling circuits 2 - DuoCooling Door/Side walls Stainless steel with SmartSteel/stainless steel

### **Top mount fridge-freezers**



#### NoFrost

The NoFrost system from Liebherr provides rapid, fan-assisted, frost-free freezing for the safe, long-term storage of food. The NoFrost technology creates a much larger storage capacity and keeps the freezer constantly frost-free to make defrosting a thing of the past.



#### Automatic SuperFrost

The SuperFrost function makes freezing simple by quickly reducing the temperature in the freezer compartment ensuring fast freezing of your fresh produce, preserving vitamin and mineral content in the process.



**LED interior light** provides optimal illumination of the refrigerator compartment.



#### GlassLine interior

The distinctive Premium GlassLine equipment puts the finishing touches to the overall impression of high quality conveyed by the interior. The shelves are made of safety glass, as are the racks with stainless steel trims in the door interior. The sectioned, slide-under glass shelf lends itself to versatile use as it can be inserted at different heights, as required.



#### Bottle shelf

The bottle shelf is the practical and elegant answer for storing drinks. As many as five bottles can be chilled and stored neatly.



#### Vegetable compartment

The practical and easy-to-clean vegetable compartment provides plenty of space for storing fruit and vegetables.

#### **Top mount SmartFrost fridge-freezers**

#### Mechanic control system

#### Fridge compartment

- Automatic defrosting
- · GlassLine storage shelves
- · Comfort GlassLine door rack with bottle and can holders
- · Smooth, easy-to-clean compartment liner with columns for rearrangement of the glass shelves
- LED lighting
- · 1 large fruit and vegetable bin
- · Egg tray

#### Freezer compartment

- · SmartFrost: Easy defrosting with smooth and easy-to-clean interior
- · Ice cube tray

#### Features

- · SwingLine design
- · Recessed grips
- · Suitable for installation in a row of kitchen units through front ventilation
- · Reversible doors





**LED interior light** provides optimal illumination of the refrigerator compartment.



The distinctive **GlassLine equipment** puts the finishing touches to the high quality interior. The


shelves are made of safety glass. The sectioned, slide-under glass shelf lends itself to versatile use as it can be inserted at different heights, as required.



The 55-cm-wide Top Freezers door interiors are fitted with superb-quality glass fittings – **Comfort** 

**GlassLine.** Shelves to accommodate preservatives and bottles have a satin-finished, safety glass base and a stylish plastic surround, with an adjustable bottle holder.





### Top mount SmartFrost fridge-freezers

Total net capacity Fridge compartment
Freezer compartment

Energy efficiency class energy cons. in 365 days/24 h

Climate rating

Exterior dimensions in cm (h/w/d)

Adjustable cooling circuits

Door/Side walls



220 litre
52 litre
<b>A</b> <sup>++</sup> 202/0.552 kWh <sup>1</sup>
SN-T
157.1 / 55 / 63 <sup>1</sup>
1
white/white

CTPsi 2521 Comfort



191 litre
44 litre
(A** 188/0.514 kWh 1
SN-T
140.1/55/63 <sup>1</sup>
1
silver/silver

CTP 2521 Comfort



191 litre
44 litre
<b>△A</b> <sup>++</sup> 188/0.514 kWh <sup>1</sup>
SN-T
140.1/55/63 <sup>1</sup>
1
white/white

CTP 2121 Comfort

153 litre
44 litre
(A** 176/0.481 kWh 1
SN-T
124.1/55/63 <sup>1</sup>
1
white/white











Premium  07  (A)  339/0.928 kWh  413 litre  329 litre	07  (AT) 2 202/0.552 kWh 2	07 <b>A</b> <sup>**</sup> <sup>2</sup>	Comfort 07	Comfort 07
(A) 339/0.928 kWh 413 litre	<u>⟨A**</u> ²			07
(A) 339/0.928 kWh 413 litre	<u>⟨A**</u> ²			07
339/0.928 kWh 413 litre		<b>⟨A</b> **) <sup>2</sup>		
413 litre	202/0.552 kWh <sup>2</sup>		<b>△A</b> ** <sup>2</sup>	<b>△A</b> ** <sup>2</sup>
		188/0.514 kWh <sup>2</sup>	188/0.514 kWh <sup>2</sup>	176/0.481 kWh <sup>2</sup>
329 litre	272 litre	235 litre	235 litre	197 litre
	220 litre	191 litre	191 litre	153 litre
84 litre	52 litre	44 litre	44 litre	44 litre
****	****	****	* * * *	X * * *
24 h	24 h	22 h	22 h	22 h
11 kg	4 kg	4 kg	4 kg	4 kg
SN-T	SN-T	SN-T	SN-T	SN-T
44 dB(A)	40 dB(A)	40 dB(A)	40 dB(A)	41 dB(A)
220-240V~	220-240V~	220-240V~	220-240V~	220-240V~
1.0 A	1.0 A	1.0 A	1.0 A	1.0 A
Automatic	Automatic	Automatic	Automatic	Automatic
•				
LED	LED	LED	LED	LED
Bottle shelf				
Premium	Comfort	Comfort	Comfort	Comfort
•				
NoFrost	SmartFrost	SmartFrost	SmartFrost	SmartFrost
				Manual
•	•	•	•	•
186/75 cm	157.1/55 cm	140.1/55 cm	140.1/55 cm	124.1/55 cm
				63 cm <sup>2</sup>
•				
•				
•				
•				
	Swinal ine	Swingl ine	SwingLine	SwingLine
J				
01. 16. 17	01	01	01	01
	SN-T 44 dB(A) 220-240V~ 1.0 A  Automatic  • LED Bottle shelf Premium  •  NoFrost Automatic time-controlled  •  186/75 cm 63 cm	SN-T	SN-T         SN-T         40 dB(A)         40 dB(A)         40 dB(A)         40 dB(A)         40 dB(A)         220-240V-         220-240V-         1.0 A         1	SN-T

<sup>1</sup> Model classification 07: Fridge-freezers (4-star freezer compartment)

<sup>2</sup> To achieve the indicated energy consumption level, the wall spacers provided with the appliance must be used. These increase the appliance depth by approximately 3.5 cm. If the wall spacers are not used, the appliance will remain fully functional, but will have a slightly higher energy consumption level.

<sup>3</sup> Commission Delegated Regulation (EU) No 1060/2010

<sup>4 \*\*\*\*</sup> freezer compartment with -18 °C or colder

<sup>5</sup> Climate Ratings: SN +10 °C to +32 °C ST +16 °C to +38 °C N +16 °C to +32 °C T +16 °C to +43 °C

## ---**Upright fridge** KP 3120 Comfort 301 litre Total net capacity Fridge compartment (A\*\* 109/0.297 kWh 1 Energy efficiency class energy cons. in 365 days/24 h Climate rating SN-T 144.7/60/63.1 1 Exterior dimensions in cm (h/w/d) Adjustable cooling circuits Door/Side walls white/white

### **Upright fridges**



The elegant and precise **MagicEye control** with its visual temperature display keeps the temperature at exactly the level you select. The clear arrangement of the function buttons makes for easy and convenient use. **The SuperCool** function lowers the refrigerator temperature down to as far as +2°C – ideal for rapidly cooling freshly stored food.



The high performance forced air system ensures rapid cooling of food and an even temperature throughout the entire internal space. Door contact switches turn off the fan when the door is opened, which saves valuable energy and prevents warmer external air from entering the refrigerator.




Models in the Comfort range now feature Comfort GlassLine: high quality glass shelving for the door interior. Comfort GlassLine comprises a robust satin-finished safety glass shelf, railings and an elegant plastic surround. The can/bottle racks have an adjustable holder for secure storage.



The **bottle shelf** is a practical and elegant solution for storing drinks. As many as five bottles can be chilled and stored neatly.



The distinctive **GlassLine equipment** in Comfort models puts the finishing touches to the overall impression of high quality conveyed by the interior. The shelves are made of safety glass. The sectioned, slide-under glass shelf lends itself to versatile use as it can be inserted at different heights, as required.



Liebherr have redefined energy saving with the innovative A+ and A++ fridges. Use of the latest electronics combined with a highly efficient refrigerating system enables the energy consumption to be significantly reduced. This super energy-saving solution actively contributes to environmental conservation.

<sup>1</sup> To achieve the indicated energy consumption level, the wall spacers provided with the appliance must be used. These increase the appliance depth by approximately 3.5 cm. If the wall spacers are not used, the appliance will remain fully functional, but will have a slightly higher energy consumption level.

#### Electronic control system

- · MagicEye control with LED temperature display with KP(esf) 4220 and KP(esf) 3620
- · MagicEye with LCD visual temperature display with KP 2620
- · Automatic SuperCool function
- · Control lamps for mains and SuperCool

#### Mechanic control system with 55 cm width models

· CoolPlus function with K 2734

#### Fridge compartment

- Automatic defrosting
- · Forced air cooling with fan (with 60 cm width models)
- · GlassLine storage shelves 1 sectioned, with slide under half shelf option
- · Comfort GlassLine storage racks with bottle and can holders
- · Smooth, easy-to-clean compartment liner with columns for rearrangement of the glass shelves
- · LED ceiling light with KP(esf) 4220 and KP(esf) 3620)
- · LED lighting with 55 cm width models
- · Fruit and vegetable bins mounted on telescopic rails with KP(esf) 4220 and KP(esf) 3620
- · Fruit and vegetable bins with 55 cm width models
- · Bottle shelf
- · Egg tray

#### 4-star-freezer compartment with K 2734

· Ice cube tray

#### **Features**

- · SwingLine design
- · Slimline door handle with integrated opening mechanism (with 60 cm width models)
- · Ergonomic slimline handle (with 55 cm width models)
- · Suitable for installation in a row of kitchen units through front ventilation
- · Height-adjustable feet at the front, transport castors and transport handles at the back
- · Reversible doors













K 2330 Comfort

#### **Upright fridges**

Total net capacity	Fridge compartment		
	Freezer compartment		
Energy efficiency cla	ass energy cons. in 365 days/24 h		
Climate rating			
Exterior dimensions in cm (h/w/d)			
Adjustable cooling circuits			
Door/Side walls			
Also available as			



390 litre	34
<b>△A</b> <sup>**</sup> 117/0.318 kWh <sup>1</sup>	< A
SN-T	SN
185.2/60/63 <sup>1</sup>	16
1	1
Stainless steel with SmartSteel/silver	wh
KP 4220 in white/white	KI

## KP 3620 Comfort

345 litre
(A** 112/0.306 kWh 1
SN-T
165.5/60/63 <sup>1</sup>
1
white/white
KPesf 3620 in Stainless steel with SmartSteel/silver
1 white/white

The high performance

forced air system ensures

rapid cooling of food

and an even temperature

throughout the entire internal space. Door contact

switches turn off the fan when the door is opened,

which saves valuable energy and prevents warmer

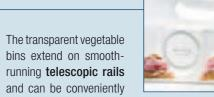
external air from entering the refrigerator.

234 litre	2
21 litre	
(AT) 228/0.622 kWh	<
SN-ST	S
142/55/62.9	12
1	1
white/white	W

KP 2620 Comfort Att

252 litre	217 litre
(A** 104/0.284 kWh 1	<b>(A</b> ) 126/0.345 kWh
SN-T	SN-ST
125/60/63.1 <sup>1</sup>	117.5/55/62.9
1	1
white/white	white/white

1 To achieve the indicated energy consumption level, the wall spacers provided with the appliance must be used. These increase the appliance depth by approximately 3.5 cm. If the wall spacers are not used, the appliance will remain fully functional, but will have a slightly higher energy consumption level.



The **LED ceiling light** creates a high-class lighting ambience within the refrigerator. Its beautifully

removed at a door opening angle of 90°. designed, space-efficient housing is centrally positioned to provide a delightfully even illumination.



### **Table-height fridges**




Table-height appliances with manual controls come with **a removable worktop** so that, if necessary, they can be seamlessly integrated beneath existing worktops.



Models in the Comfort range now feature **Comfort GlassLine:** high quality glass shelving for the door interior. Comfort GlassLine comprises a robust satin-finished safety glass shelf, railings and an elegant plastic surround. The can/bottle racks have an adjustable holder for secure storage.



The **slimline door handle** is aesthetically pleasing and ergonomically designed for ease of opening.



**A++.** Using the latest technology combined with a highly efficient refrigerating system enables the energy consumption to be significantly reduced.



Ergonomically designed, the extra deep transparent **vegetable compartments** are easy-to-clean and provide ample storage for fruit and vegetables.



The distinctive **GlassLine equipment** in Comfort models puts the finishing touches to the overall impression of high quality conveyed by the interior. The shelves are made of safety glass. The sectioned, slide-under glass shelf lends itself to versatile use as it can be inserted at different heights, as required.

#### **Table-height fridges**

#### Mechanic control system

· CoolPlus function with TP(esf) 1714

#### Fridge compartment

- · Automatic defrosting
- · GlassLine storage shelves 1 sectioned, with slide under half shelf option
- · Comfort GlassLine storage racks with bottle and can holders
- Interior light
- · Fruit and vegetable bins

#### 4-star-freezer compartment with TPesf 1714 and TP 1714

· Ice cube tray

#### Features

- · HardLine with TPesf models
- · SwingDesign with TP models
- · Stainless steel slimline door handle with TPesf models
- · Ergonomic slimline door handle
- with TP models
- · Suitable for installation in a row of kitchen units through front ventilation
- · Height-adjustable feet
- · Reversible doors









The CoolPlus function

reduces the temperature in

the freezer compartment

for several hours so that

food can be frozen quickly and safely. This function

also ensures that the temperature in the freezer

compartment is kept constant in room temperatures

as low as  $+ 10^{\circ}$ C.



You can freeze fresh food

and store frozen food for

long periods in appliances

with the 4-star freezer

compartment. Temperatures of -18°C and lower

ensure food is stored with all the vital vitamins and

minerals preserved.

Table-height appliances

with manual controls

come with a removable

worktop so that, if

necessary, they can be seamlessly integrated

beneath existing worktops.

#### **Table-height fridges**

Total net capacity Fridge compartment Freezer compartment Energy efficiency class energy cons. in 365 days/24 h Climate rating Exterior dimensions in cm (h/w/d) Adjustable cooling circuits Door/Side walls

<b>TPesf 1714</b>	Comfort
A	

TP 1714	Comfort
A**	

127 litre	127 litre
18 litre	18 litre
<b>△A</b> ** 147/0.401 kWh ¹	(A** 147/0.401 kWh 1
SN-ST	SN-ST
85/60.1/60.8 <sup>1</sup>	85/60.1/62.8 <sup>1</sup>
1	1
Stainless steel/silver	white/white

#### TPesf 1710 Comfort



<del></del>	
147 litre	147 litre
(A**) 94/0.255 kWh 1	<b>△</b> 63/0.170 kWh <sup>1</sup>
SN-ST	SN-ST
85/60.1/60.8 <sup>1</sup>	85/60.1/62.8 <sup>1</sup>
1	1
Stainless steel/silver	white/white

<sup>1</sup> To achieve the indicated energy consumption level, the wall spacers provided with the appliance must be used. These increase the appliance depth by approximately 3.5 cm. If the wall spacers are not used, the appliance will remain fully functional, but will have a slightly higher energy consumption level.

TP 1720 Comfort

#### **Table-height fridges**

#### Mechanic control system

· CoolPlus function with T 1404

#### Fridge compartment

- · Automatic defrosting (except TX 1021)
- · GlassLine storage shelves (except TX 1021)
- · Comfort GlassLine door rack with bottle and can holders (except TX 1021)
- · Interior light
- · Fruit and vegetable bins
- · Egg tray

4-star-freezer compartment with TP 1414 and T 1414

0-star compartment (0 °C to -6 °C) with TX 1021

#### Features

- SwingDesign
- · Ergonomic slimline handle
- · Suitable for installation in a row of kitchen units
- through front ventilation
- · Detachable top
- · Height-adjustable feet
- · Reversible doors



Ergonomically designed, the extra deep transparent vegetable compartment is easy-to-clean and provide

ample storage for fruit and vegetables.



The slimline door handle is aesthetically pleasing and ergonomically designed for ease of opening.



Models in the Comfort range now feature Comfort GlassLine: high quality glass shelving

for the door interior. Comfort GlassLine comprises a robust satin-finished safety glass shelf, railings and an elegant plastic surround. The can/bottle racks have an adjustable holder for secure storage.











#### **Table-height fridges**

Door/Side walls

Also available as

Total net capacity	Fridge compartment		
	Including 0-star compartment		
	Freezer compartment		
Energy efficiency class energy cons. in 365 days/24 h			
Climate rating			
Exterior dimensions in cm (h/w/d)			
Adjustable cooling circuits			



138 litre

SN-ST

**A**\*\* 93/0.253 kWh <sup>1</sup>

85/55.4/62.3 <sup>1</sup>

white/white

151 litre

SN-ST

(A\*) 119/0.326 kWh

85/55.4/62.3

white/white

1700		
A		



SN-ST

85/50.1/62

white/white

< 177/0.483 kWh € 177/0.483 kWh



T 1400		
A		
138 litre		



138 litre	92 litre
	6 litre
< ☐ 118/0.322 kWh	< 114/0.310 kWh
SN-ST	SN-ST
85/50.1/62	63/55.4/62.4
1	1
white/white	white/white

TP 1414 with \*\*\* -compartment, page 45

<sup>1</sup> To achieve the indicated energy consumption level, the wall spacers provided with the appliance must be used. These increase the appliance depth by































Type/model numbers	KPesf 4220 Comfort	KP 4220 Comfort	KPesf 3620 Comfort	KP 3620 Comfort	KP 3120 Comfort	K 2734 Comfort	KP 2620 Comfort	K 2330 Comfort	TPesf 1714 Comfort	TPesf 1710 Comfort	TP 1720 Comfort	TP 1414 Comfort	TP 1410 Comfort	T 1700	T 1404	T 1400	TX 1021 Comfort
Also available in white as									TP 1714								
Model classification <sup>1</sup>	01	01	01	01	01	07	01	01	07	01	01	07	01	01	07	01	03
Energy efficiency class	<b>△A</b> ** <sup>2</sup>	(A <sup>*</sup> )	<b>△A</b> ** <sup>2</sup>	(A <sup>*</sup> )	<b>△A</b> ** <sup>2</sup>	<b>△A</b> ** <sup>2</sup>	<b>△A</b> *** <sup>2</sup>	<b>△A</b> ** <sup>2</sup>	<b>△A</b> ** <sup>2</sup>	<u>A</u>	<u>A</u>	(A <sup>+</sup> )	(A <sup>*</sup> )				
Energy consum. in 365 days/24 h 3	117/0.318 kWh <sup>2</sup>	117/0.318 kWh <sup>2</sup>	112/0.306 kWh <sup>2</sup>	112/0.306 kWh <sup>2</sup>	109/0.297 kWh <sup>2</sup>	228/0.622 kWh	104/0.284 kWh <sup>2</sup>	126/0.345 kWh	147/0.401 kWh <sup>2</sup>	94/0.255 kWh <sup>2</sup>	63/0.170 kWh <sup>2</sup>	139/0.380 kWh <sup>2</sup>	93/0.253 kWh <sup>2</sup>	119/0.326 kWh	177/0.483 kWh	118/0.322 kWh	114/0.310 kWh
Total net capacity	390 litre	390 litre	345 litre	345 litre	301 litre	255 litre	252 litre	217 litre	145 litre	147 litre	147 litre	122 litre	138 litre	151 litre	122 litre	138 litre	92 litre
Fridge compartment	390 litre	390 litre	345 litre	345 litre	301 litre	234 litre	252 litre	217 litre	127 litre	147 litre	147 litre	108 litre	138 litre	151 litre	108 litre	138 litre	92 litre
Including 0-star compartment 4																	6 litre
Freezer compartment						21 litre			18 litre			14 litre			14 litre		
Star coding <sup>5</sup>						* * * *			****			****			****		
Storage time during malfunctions						15 h			10 h			10 h			10 h		
Freezing capacity in 24 hours						2 kg			2 kg			2 kg			2 kg		
Climate rating <sup>6</sup>	SN-T	SN-T	SN-T	SN-T	SN-T	SN-ST	SN-T	SN-ST	SN-ST	SN-ST	SN-ST	SN-ST	SN-ST	SN-ST	SN-ST	SN-ST	SN-ST
Noise level	38 dB(A)	38 dB(A)	38 dB(A)	38 dB(A)	39 dB(A)	40 dB(A)	40 dB(A)	40 dB(A)	40 dB(A)	39 dB(A)	40 dB(A)	41 dB(A)	39 dB(A)	39 dB(A)	41 dB(A)	38 dB(A)	39 dB(A)
Voltage	220-240V~	220-240V~	220-240V~	220-240V~	220-240V~	220-240V~	220-240V~	220-240V~	220-240V~	220-240V~	220-240V~	220-240V~	220-240V~	220-240V~	220-240V~	220-240V~	220-240V~
Connection rating	1.2 A	1.2 A	0.8 A	0.8 A	0.8 A	0.8 A	0.8 A	0.8 A	0.8 A	0.8 A	0.8 A	0.8 A	0.8 A	0.8 A	0.8 A	0.8 A	0.8 A
3																	
Fridge compartment																	
Defrosting	Automatic	Automatic	Automatic	Automatic	Automatic	Automatic	Automatic	Automatic	Automatic	Automatic	Automatic	Automatic	Automatic	Automatic	Automatic	Automatic	Manual
Interior light	LED ceiling light	LED ceiling light	LED ceiling light	LED ceiling light	LED	LED	LED	LED	light bulb	light bulb	light bulb	light bulb	light bulb	light bulb	light bulb	light bulb	light bulb
Forced air system	•	•	•	•	•	LLD	•	LLD	light balb	light balb	ngne baib	light balb	light balb	ngne baib	ngne baib	iigiit baib	light balb
Fruit and vegetable bins	2	2	1	1	2	2	2	2	2	2	2	1	1	1	1	1	2
on telescopic rails	•	•	•	•	_	۷	2	۷	_	۷	۷	'			1		2
Bottle shelf	Bottle shelf	Bottle shelf	Bottle shelf	Bottle shelf	Bottle shelf	Bottle shelf	Bottle shelf	Bottle shelf									
Automatic SuperCool function	• Dottic Shori	•	•	•	•	Dottic Silcii	•	Dottic Silon									
GlassLine Door interior	Comfort	Comfort	Comfort	Comfort	Comfort	Comfort	Comfort	Comfort	Comfort	Comfort	Comfort	Comfort	Comfort	Plastic	Plastic	Plastic	Comfort
Glassline Door Interior	Connort	Connort	Guillort	Connoct	Connoct	Connoct	GUIIIUIT	GOIIIIOIT	COIIIIOIT	Connort	Connort	Guillort	COIIIIOI L	ridolic	ridolic	riasiic	Connoct
Freezer compartment																	
Defrosting						Manual			Manual			Manual			Manual		
CoolPlus						•			•			•			•		
CoolFlus						•			•			•			•		
Dimonsis																	
Dimensions	105.0700	105.0 /00	105 5 /00	105 5 (00	1447/00	140/55	105 /00	447.5 /55	05/001	05/001	05/001	05/55 4	05/55 4	05/55 4	05/501	05/501	00/55 4
Height/Width	185.2/60 cm	185.2/60 cm	165.5/60 cm	165.5/60 cm	144.7/60 cm	142/55 cm	125/60 cm	117.5/55 cm	85/60.1 cm	85/60.1 cm	85/60.1 cm	85/55.4 cm	85/55.4 cm	85/55.4 cm	85/50.1 cm	85/50.1 cm	63/55.4 cm
Depth incl. distance from wall	63 cm <sup>2</sup>	63 cm <sup>2</sup>	63 cm <sup>2</sup>	63 cm <sup>2</sup>	63.1 cm <sup>2</sup>	62.9 cm	63.1 cm <sup>2</sup>	62.9 cm	60.8 cm <sup>2</sup>	60.8 cm <sup>2</sup>	62.8 cm <sup>2</sup>	62.3 cm <sup>2</sup>	62.3 cm <sup>2</sup>	62.3 cm	62 cm	62 cm	62.4 cm
T ( !!									TP 1714: 62.8 cm <sup>2</sup>								
Type of appliance	, ,	, ,		, ,				, ,	, ,	, ,	, ,	, ,		, ,	, ,		
box/table height/upright appliance	-/-/•	-/-/•	-/-/•	-/-/•	-/-/•	-/-/•	-/-/•	-/-/•	-/•/-	-/•/-	-/•/-	-/•/-	-/•/-	-/•/-	-/•/-	-/•/-	• / - / -
under worktop									•	•	•	•	•	•	•	•	
Features																	
Slimline door handles	•	•	•	•	•	•	•	•	•	•	•	•	•				•
with integr. opening mechanism	•	•	•	•	•		•										
Electronic control	•	•	•	•	•		•										
SmartSteel	•		•														
Design	SwingLine	SwingLine	SwingLine	SwingLine	SwingLine	SwingLine	SwingLine	SwingLine	HardLine	HardLine	SwingDesign	SwingDesign	SwingDesign	SwingDesign	SwingDesign	SwingDesign	SwingDesign
Accessories (see page 80-83)	01	01	01	01	01	01	01	01	16, 17	16, 17							

1 Model classification 01: Fridges

03: Fridge (0-star compartment)

07: Fridge-freezers (4-star freezer compartment)

2 To achieve the indicated energy consumption level, the wall spacers provided with the appliance must be used. These increase the appliance depth by approximately 3.5 cm. If the wall spacers are not used, the appliance will remain fully functional, but will have a slightly higher energy consumption level.

3 Commission Delegated Regulation (EU) No 1060/2010 4 0-star compartment: 0 °C to -6 °C

5 \*\*\*\* freezer compartment with -18 °C or colder

6 Climate Ratings: SN +10 °C to +32 °C ST +16 °C to +38 °C N +16 °C to +32 °C T +16 °C to +43 °C

### PLUS X AWARD CBNes 6256 PremiumPlus 91 cm-wide combined fridge-freezer with BioFresh and NoFrost 364 litre Total net capacity Fridge compartment Including BioFresh compartment 69 litre PLUS X AWARD\* LIBHER High Quality Design Ease of Use Freezer compartment 116 litre (A\*\* 325/0.890 kWh Energy efficiency class energy cons. in 365 days/24 h Climate rating SN-T Exterior dimensions in cm (h/w/d) 203.9/91/61.5 Adjustable cooling circuits 2 - DuoCooling Stainless steel/stainless steel reddot design award best of the best 2010 This appliance must be bracketed to the wall/floor Available by March 2014

## The innovative food storage centre CBNes 6256



#### NoFrost

The CBNes 6256 NoFrost food centre from Liebherr is a highly energy efficient A++ rated appliance. The two pull-out freezer drawers are mounted on high-quality telescopic rails and can be effortlessly extended to provide a perfect view of ideal storage conditions.



#### Precision controls

The elegant MagicEye control system with the innovative, user-friendly Touch-electronic feature ensures that the temperature in the refrigerator compartment and freezer compartment is kept to exactly the degree chosen. All the functions can be simply and conveniently operated at the touch of a finger.



#### Automatic IceMaker

The automatic IceMaker from Liebherr provides perfect ice cubes for every occasion. Whether you fancy a quick drink or you're having a big party, the extra-large drawer holds an ample supply of ice cubes. An integrated water filter ensures perfect water quality at all times. The electronic display indicates when the water filter needs replacing.



#### LED lighting concept

The PremiumPlus interior features LED light columns integrated on either side of the compartment liner, ensuring that the interior is evenly bathed in light to create a unique and dramatic effect within the appliance. At the same time the light columns provide freedom for rearranging the glass shelves to suit your storage needs. The integrated LED ceiling light guarantees a perfect illumination of the interior.



#### GlassLine equipment

The elegant, high quality GlassLine interior is adaptable to suit individual requirements. The extra-strong, satin-finish shelves and door racks with solid aluminium trims are height adjustable. The door interior accommodates tall bottles and wide containers.



Both **BioFresh-Safes** are mounted on **telescopic rails** which extend effortlessly providing a full view of produce, which is easily accessible. The lateral LED light spots ensure perfect illumination of the drawers. The versatile glass/bottle shelf can be used depending on your personal preference. The glass on top gives you shelf space, moving the glass underneath gives you bottle space.

### Smart Steel Side-by-Side fridge-freezer SBSes 8283 PremiumPlus nterior innovation award 2013 Winner Total net capacity Fridge compartment 354 litre Including BioFresh compartment 110 litre Freezer compartment 237 litre (A'/A') 489/1.338 kWh Energy efficiency class energy cons. in 365 days/24 h Climate rating SN-T Exterior dimensions in cm (h/w/d) 185.2/121/63 Adjustable cooling circuits Door/Side walls Stainless steel with SmartSteel/stainless steel

## Side-by-Side fridge-freezers Large capacity food storage centres



The **BioFresh-Plus technology** provides greater flexibility and control for ideal food storage conditions. With its independent electronic control system the temperature in the top compartment can be adjusted from -2 °C (fish), to +6 °C (exotic fruits).



The **NoFrost** system from Liebherr provides rapid, fan-assisted, frost-free freezing for the safe, long-term storage of food. The NoFrost technology creates a much larger storage capacity and keeps the freezer constantly frost-free to make defrosting a thing of the past.



The **IceCenter** is a highlight for any kitchen, supplying ice cubes, crushed ice and chilled water, the IceCenter provides a myriad of options for serving cool drinks. The ice cubes and water are dispensed using the contact-sensitive paddles, which are lit by LED light either when in operation or optionally on a permanent basis.



The PremiumPlus interior features **LED light columns** integrated on either side of the compartment liner, ensuring that the interior is evenly bathed in light to create a unique and dramatic effect within the appliance. At the same time the light columns provide freedom for rearranging the glass shelves to suit your storage needs.



The **SoftSystem** ensures that the door closes gently even when fully loaded. The door automatically closes from an opening angle of approximately 45 °.



Nearly all the stainless steel doors come with a **SmartSteel** surface. SmartSteel significantly reduces the visibility of finger marks and thanks to the high-quality finish of the stainless steel, is very easy-to-clean and far more scratch-resistant.

When operating without water filter, the water pressure must be between 1.5 to 6.0 bar, with water filter between 2.8 to 6.2 bar.

### PLUS X AWARD' LIEBHERR BEST PRODUCT SBSes 7165 PremiumPlus Side-by-Side fridge-freezer red<mark>dot</mark> design award winner 2011 Total net capacity Fridge compartment 483 litre Including BioFresh compartment 128 litre (Max. 41 Bordeaux bottles 0.75 Ltr.) Including Wine storage compartment nterior Freezer compartment innovation **A<sup>+</sup>/A<sup>+</sup>** 444/1.214 kWh award Energy efficiency class energy cons. in 365 days/24 h 2011 SN-ST Climate rating Winner 185.2/121/63 Exterior dimensions in cm (h/w/d) Adjustable cooling circuits Door/Side walls Stainless steel with SmartSteel/stainless steel

## Side-by-Side fridge-freezers Large capacity food storage centres



The SBSes 7165 Side-by-Side fridge-freezer with **six different climate zones boasts** an array of innovative solutions. The multi-temperature wine cabinet has two zones for storing wine at the exact temperature required, ranging from +5 °C and +20 °C.



The **BioFresh-Plus technology** provides greater flexibility and control for ideal food storage conditions. With its independent electronic control system the temperature in the top compartment can be adjusted from -2 °C (fish), to +6 °C (exotic fruits).



The **NoFrost** system from Liebherr provides rapid, fan-assisted, frost-free freezing for the safe, long-term storage of food. The NoFrost technology creates a much larger storage capacity and keeps the freezer constantly frost-free to make defrosting a thing of the past.



The **IceMaker** provides you with a constant supply of ice cubes for every occasion. Whether you fancy a cold drink or you're having a big party, the IceMaker automatically keeps your supplies topped up.



The **SoftSystem** ensures that the door closes gently even when fully loaded. The door automatically closes from an opening angle of approximately 45 °.



The **BioFresh** drawers extend on smooth running **telescopic rails**. The drawers are integrated almost flush into the fridge compartment and can be pulled out and removed with a door opening angle of 90°.

## Steel Side-by-Side fridge-freezer SBSes 7353 Premium Total net capacity Fridge compartment 548 litre Including BioFresh compartment 157 litre Freezer compartment 119 litre (A\*\*/A\*\* 387/1.060 kWh 1 Energy efficiency class energy cons. in 365 days/24 h Climate rating SN-T Exterior dimensions in cm (h/w/d) 185.2/121/63 1 Adjustable cooling circuits Door/Side walls Stainless steel with SmartSteel/stainless steel

## Side-by-Side fridge-freezer with BioFresh compartment



With BioFresh food retains its healthy vitamins, aroma and appetising appearance significantly longer than in a conventional fridge. Through its advanced technology the temperature is accurately kept at just above 0°C. Each drawer can be used individually and provides ideal humidity — HydroSafes with high humidity or DrySafes with low humidity.



Nearly all the stainless steel doors come with a **SmartSteel** surface. SmartSteel significantly reduces the visibility of finger marks and thanks to the high-quality finish of the stainless steel, is very easy-to-clean and far more scratch-resistant.



The **NoFrost** system from Liebherr provides rapid, fan-assisted, frost-free freezing for the safe, long-term storage of food. The NoFrost technology creates a much larger storage capacity and keeps the freezer constantly frost-free to make defrosting a thing of the past.



The **IceMaker** provides you with a constant supply of ice cubes for every occasion. Whether you fancy a cold drink or you're having a big party, the IceMaker automatically keeps your supplies topped up.



The transparent vegetable bins extend on smooth running **telescopic rails** and can be conveniently removed at a door opening angle of 90°.



**Premium GlassLine** door shelves with stainless steel trim. Curved stainless steel rods secure bottles and jars.

<sup>1</sup> To achieve the indicated energy consumption level, the wall spacers provided with the appliance must be used. These increase the appliance depth by approximately 3.5 cm. If the wall spacers are not used, the appliance will remain fully functional, but will have a slightly higher energy consumption level.





CDN-- 40E4





128 litre (Max. 41 Bordeaux bottles 0.75 Ltr.)

PremiumPlus

444/1.214 kWh

⟨**A**<sup>+</sup>/**A**<sup>+</sup>

602 litre

483 litre

111 litre

119 litre

\*\*\*\*

31 h

16 kg

SN-ST

2.6 A

3 • LED

41 dB(A)

220-240V~

Automatic

LED-light columns

for variable use

Premium

NoFrost

2

0.8 kg

1.5 kg

63 cm

• / •

SwingLine

185.2/121 cm

HomeDialog-ready

03, 05, 06, 09, 16, 17, 19

Automatic

fix. water connection 3/4" / -

6



Premium

(A\*\*/A\*\* 2

667 litre

548 litre

157 litre

119 litre

\* \* \* \*

31 h

16 kg

SN-T

2.6 A

LED

LED

2

Bottle shelf

Premium

NoFrost

0.8 kg

1.5 kg

63 cm <sup>2</sup>

SwingLine

185.2/121 cm

HomeDialog-ready

01, 03, 05, 16, 17, 19

Automatic

fix. water connection 3/4" / -

41 dB(A)

220-240V~

Automatic

387/1.060 kWh <sup>2</sup>



**SBSes 7263** 

460/1.258 kWh <sup>2</sup>

Premium

**⟨A<sup>+</sup>/A<sup>++</sup>** <sup>2</sup>

620 litre

364 litre

117 litre

256 litre

**\*** \* \* \*

43 h

18 kg

SN-T

2.5 A

LED

3

41 dB(A)

220-240V~

Automatic

for variable use

Premium

NoFrost

Automatic

fix. water connection 3/4" / -

LED

0.8 kg

1.5 kg

63 cm <sup>2</sup>

SwingLine

185.2/121 cm

HomeDialog-ready

01, 03, 05, 16, 17, 19

2

3



Premium

**⟨A\*\*/A\*\*** <sup>2</sup>

625 litre

364 litre

117 litre

261 litre

\*\*\*\*

43 h

20 kg

SN-T

2.5 A

LED

3

41 dB(A)

220-240V~

Automatic

for variable use

Premium

NoFrost

LED

2

Automatic

185.2/121 cm

HomeDialog-ready

63 cm <sup>2</sup>

SwingLine

3

381/1.042 kWh <sup>2</sup>



Premium

**⟨A\*\*/A\*\*** <sup>2</sup>

652 litre

391 litre

261 litre

\* \* \* \*

43 h

20 kg

SN-T

2.5 A

LED

41 dB(A)

220-240V~

Automatic

Bottle shelf

Premium

NoFrost

Automatic LED

185.2/121 cm

HomeDialog-ready

01, 04, 05, 16, 17, 19

63 cm <sup>2</sup>

\_/•

SwingLine

2

2

364/0.995 kWh<sup>2</sup>



Comfort

⟨**A**<sup>+</sup>/**A**<sup>+</sup>

651 litre

390 litre

261 litre

**\*** \* \* \*

24 h

2

20 kg

SN-T

2.1 A

41 dB(A)

220-240V~

Automatic

Comfort

NoFrost

Automatic

2

LED ceiling light

485/1.327 kWh

Type/model numbers
Model classification <sup>1</sup>
Energy efficiency class
Energy consum. in 365 days/24 h 3
Total net capacity
Fridge compartment
Including BioFresh compartment
Including Wine storage compartment
Freezer compartment
Star coding 4
Storage time during malfunctions
Freezing capacity in 24 hours
Temperature zones
Climate rating <sup>5</sup>
Noise level
Voltage
Connection rating
Fridge compartment
Defrosting
Interior light
BioFresh-Safes
BioFresh-Plus, adjustable
BioFresh light
Bottle shelf
GlassLine Door interior
Fruit and vegetable bins
on telescopic rails
VarioBoxes
Freezer compartment
NoFrost/SmartFrost
Defrosting
Interior light
Cold storage accumulators
IceMaker/IceCenter 6
Ice cube capacity in 24 hours
Ice cube stock
Dimensions
Height/Width
Depth incl. distance from wall
Features
Interface

SoftSystem/SmartSteel

Accessories (see page 80-83)

1 Model classification 10: BioFresh fridge-freezer

Design

CBNes 6256 PremiumPlus
10
<b>A</b> **
325/0.890 kWh
480 litre
364 litre
69 litre
116 litre
* * * *
51 h
11 kg
3
SN-T
44 dB(A)
220-240V~
1.5 A
Automatic
LED light columns and LED ceiling light
2
LED
for variable use
Premium
NoFrost
Automatic
LED
five vector connection 2/4II /
fix. water connection 3/4" / –
1.3 kg
2.7 kg
203.9/91 cm
61.5 cm
0.1.0 0.11
HomeDialog-ready
-/-
HardLine

02, 05, 16, 17, 19

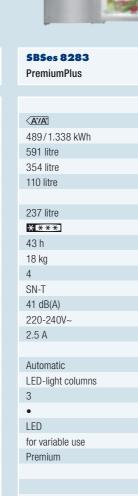
	SE
	Pre
	⟨ <u>A</u>
	48
	59
	35
	110
	23
	<del>X</del> I
	43
	18
	4
	SN
	41
	22
	2.5
	Au
light	LEI
,g	3
	•
	LE
	for
	Pre
	No
	Aut
	LE
	2
	-/
	0.8
	1.5
	1.0
	18
	63
	03
	Цо

	1 Tomanii Ido
	<u>A*/A*</u>
	489/1.338 kWh
	591 litre
	354 litre
	110 litre
	237 litre
	****
	43 h
	18 kg
	4
	SN-T
	41 dB(A)
	220-240V~
	2.5 A
	Automatic
light	LED-light columns
Ŭ	3
	•
	LED
	for variable use
	Premium
	•
	NoFrost
	Automatic
	LED
	2
	- / fix. water connection 3/4"
	0.8 kg
	1.5 kg
	, and the second
	185.2/121 cm
	63 cm
	The second secon

	PremiumP
	<u>A'/A'</u>
	489/1.338
	591 litre
	354 litre
	110 litre
	237 litre
	***
	43 h
	18 kg
	4
	SN-T
	41 dB(A)
	220-240V~
	2.5 A
	Automatic
glight	LED-light co
,g	3
	•
	LED
	for variable
	Premium
	Tromain
	•
	NoFrost
	Automatic
	LED
	2
	- / fix. wate
	0.8 kg
	1.5 kg
	1.0 Kg
	185.2/121
	63 cm
	00 0111
	HomeDialog
	• / •
	SwingLine
	SwingLille

**<sup>/ •</sup>** 

02, 03, 04, 05, 16, 17, 19





2 To achieve the indicated energy consumption level, the wall spacers provided with the appliance must the appliance will remain fully functional, but will have a slightly higher energy consumption level.

01, 04, 05, 16, 17, 19

N +16 °C to +32 °C T +16 °C to +43 °C

185.2/121 cm

63 cm

\_/•

SwingLine

01, 04, 05

- be used. These increase the appliance depth by approximately 3.5 cm. If the wall spacers are not used,
- 4 \*\*\*\* freezer compartment with -18 °C or colder

3 Commission Delegated Regulation (EU) No 1060/2010 5 Climate Ratings: SN +10 °C to +32 °C ST +16 °C to +38 °C 6 IceMaker – automatic ice-cube maker (can be switched off) with fixed water connection 3/4" and solenoid valve (needs to be plumped in)



### **Upright freezers**



#### NoFrost

The NoFrost system from Liebherr provides rapid, fan-assisted, frost-free freezing for the safe, long-term storage of food. The NoFrost technology creates a much larger storage capacity and keeps the freezer constantly frost-free to make defrosting a thing of the past.



#### Precision controls

The elegant and accurate MagicEye control system, incorporating an LCD display and temperature indicator, keeps the temperature at the exact level you select. And, thanks to the clearly arranged function keys, the system is easy and convenient to operate. The automatic SuperFrost function quickly reduces the temperature to freeze your food while preserving the vitamins.



#### ۸..

Using the latest technology combined with a highly efficient refrigerating system enables the energy consumption to be significantly reduced.



#### The drawers

Attractively designed, the robust removable transparent drawers with an easy-to-clean interior provide ample storage and the best possible storage solution for frozen food. Freezer drawers and glass shelves can be removed. VarioSpace — the practical storage solution for larger produce.



#### Vario Energy-Saving Panel

If you are not using the entire freezer space, unused drawers can be switched off with the optional Vario Energy-Saving Panel. Energy consumption can then be reduced again by up to 50%.



#### VarioSpace

Freezer drawers and glass shelves can be removed. VarioSpace – the practical storage solution for larger produce.

#### **NoFrost freezers**

#### Electronic control system

- · MagicEye control with LED temperature display
- · Automatic SuperFrost function, time-controlled
- · Visual and audible warning signal in case of malfunction
- · Audible door alarm
- · Control lamps for mains, alarm and SuperFrost

#### Freezer compartment

- · NoFrost: Automatic defrosting
- · Forced air cooling
- · FrostSafe system with completely enclosed, transparent drawers
- · Interior light
- · VarioSpace: removable drawers and intervening glass shelves

#### **Features**

- · SwingLine design
- · Slimline door handle with integrated opening mechanism
- · Suitable for installation in a row of kitchen units through front ventilation
- · Height-adjustable feet at the front, transport castors and transport handles at the back
- · Reversible doors



The **NoFrost system** from Liebherr provides rapid, fan-assisted, frost-free freezing for the safe,

long-term storage of food. The NoFrost technology creates a much larger storage capacity and keeps the freezer constantly frost-free to make defrosting a thing of the past.



#### FrostSafe

The removable, extra-deep drawers with transparent front are closed all the way

round. They provide a perfect view of the contents and the best storage conditions for the frozen food.



The elegant and precise MagicEye control with its visual temperature display lets you keep the

temperature at exactly the level you select. The clear arrangement of the function buttons makes for easy and convenient use. The automatic SuperFrost function quickly reduces the temperature to freeze your food while preserving the vitamins.



Using the latest technology combined with a highly efficient refrigerating

system enables the energy consumption to be significantly reduced.



#### SuperFrost function

With the automatic SuperFrost function, temperatures down to as

low as -32 °C are reached in no time. Food can be frozen quickly to preserve the vitamins, taste and appearance. After the freezing operation is over, the appliance switches back automatically to the normal mode.



#### Electronic control system

- · MagicEye control with LED temperature display
- · Automatic SuperFrost function, time-controlled
- · Visual and audible warning signal in case of malfunction
- · Audible door alarm
- · Control lamps for mains, alarm and SuperFrost

#### Freezer compartment

- · NoFrost: Automatic defrosting
- · Forced air cooling
- · FrostSafe system with completely enclosed, transparent drawers
- · Interior light
- · VarioSpace: removable drawers and intervening glass shelves

#### Features

- · SwingLine design
- · Slimline door handle with integrated opening mechanism
- · Suitable for installation in a row of kitchen units through front ventilation
- · Height-adjustable feet at the front, transport castors and transport handles at the back
- Reversible doors



#### **NoFrost freezer**

Adjustable cooling circuits

Door/Side walls

Total net capacity Freezer compartment Energy efficiency class energy cons. in 365 days/24 h Climate rating Exterior dimensions in cm (h/w/d)

white/white

GN 4113 Comfort

351 litre (A\*\* 297/0.813 kWh 1 SN-T

194.7/69.7/75 <sup>1</sup>

#### **NoFrost freezer**

Total net capacity Freezer compartment Energy efficiency class energy cons. in 365 days/24 h Climate rating

Exterior dimensions in cm (h/w/d) Adjustable cooling circuits

Door/Side walls

#### GN 3613 Comfort



304 litre A\*\* 271/0.742 kWh 1 SN-T 175.1/69.7/75 1

white/white

<sup>1</sup> To achieve the indicated energy consumption level, the wall spacers provided with the appliance must be used. These increase the appliance depth by approximately 3.5 cm. If the wall spacers are not used, the appliance will remain fully functional, but will have a slightly higher energy consumption level

#### **NoFrost freezers**

#### Electronic control system

- · MagicEye control with LCD and visual temperature display
- · Automatic SuperFrost function, time-controlled
- · Visual and audible warning signal in case of malfunction
- · Audible door alarm
- · Control lamps for mains, alarm, SuperFrost and child lock

#### Freezer compartment

- · NoFrost: Automatic defrosting
- · Forced air cooling
- · FrostSafe system with completely enclosed, transparent drawers
- · VarioSpace: removable drawers and intervening glass shelves
- · Herb and berry tray

#### Features

- · SwingLine design
- · Slimline door handle with integrated opening mechanism
- · Suitable for installation in a row of kitchen units through front ventilation
- · Height-adjustable feet at the front, transport castors and transport handles at the back
- · Reversible doors





#### **NoFrost freezers**

Door/Side walls

Total net capacity Freezer compartment Energy efficiency class energy cons. in 365 days/24 h Climate rating Exterior dimensions in cm (h/w/d) Adjustable cooling circuits



261 litre (A\*\* 248/0.677 kWh 1 SN-T 184.1/60/63 <sup>1</sup> white/white



The elegant and precise MagicEye control with its visual temperature display lets you keep the

for easy and convenient use. The automatic the freezer constantly frost-free to make defrosting **SuperFrost** function quickly reduces the temperature a thing of the past. to freeze your food while preserving the vitamins.



The **NoFrost system** from Liebherr provides rapid, fan-assisted, frost-free freezing for the safe, long-



#### FrostSafe

The removable, extra-deep drawers with transparent front are closed all the way

temperature at exactly the level you select. The term storage of food. The NoFrost technology round. They provide a perfect view of the contents clear arrangement of the function buttons makes creates a much larger storage capacity and keeps and the best storage conditions for the frozen food.







<b>SNP</b>	<b>2713</b>	Comfort
ATTENDED TO SERVICE AND ADDRESS OF THE PARTY	-	CONTRACT OF THE PARTY OF THE PA







224 litre	188 litre	151 litre
<b>A</b> <sup>++</sup> 227/0.621 kWh <sup>1</sup>	<b>△A</b> ** 207/0.567 kWh ¹	<b>A</b> <sup>++</sup> 187/0.511 kWh ¹
SN-T	SN-T	SN-T
164.4/60/63 <sup>1</sup>	144.7/60/63 <sup>1</sup>	125/60/63 <sup>1</sup>
1	1	1
white/white	white/white	white/white

#### **SmartFrost freezers**

#### Electronic control system

- · MagicEye control with LCD and visual temperature display
- · Automatic SuperFrost function, time-controlled
- · Visual and audible warning signal in case of malfunction
- · Audible door alarm with G 3513
- · Control lamp for mains, alarm, SuperFrost and child lock

#### Freezer compartment

- · SmartFrost: Easy defrosting with smooth and easy-to-clean interior
- · FrostSafe system with completely enclosed, transparent drawers
- · VarioSpace: removable drawers and intervening glass shelves
- · Interior light with G 3513
- · Herb and berry tray with G 3513

#### **Features**

- · SwingLine design
- · Slimline door handle with integrated opening mechanism
- · Suitable for installation in a row of kitchen units through front ventilation
- · Height-adjustable feet at the front, transport castors and transport handles at the back
- · Reversible doors





The elegant and precise MagicEye control with its visual temperature display lets you keep the

temperature at exactly the level you select. The clear arrangement of the function buttons makes compartment are very smooth and easy-to-clean. and the best storage conditions for the frozen for easy and convenient use. The automatic SuperFrost function quickly reduces the temperature to freeze your food while preserving the vitamins.



With the SmartFrost technology, ice build-up is greatly reduced. This makes defrosting rarely

necessary. The interior walls of the freezer round. They provide a perfect view of the contents Freezer drawers and glass shelves made of safety food. glass can be removed easily.



#### FrostSafe

The removable, extra-deep drawers with transparent front are closed all the way







#### **SmartFrost freezers**

Door/Side walls

Total net capacity Freezer compartment Energy efficiency class energy cons. in 365 days/24 h Climate rating Exterior dimensions in cm (h/w/d) Adjustable cooling circuits





356 litre
<b>△</b> 267/0.731 kWh <sup>1</sup>
SN-T
175.1/69.7/75 <sup>1</sup>
1
white/white

GP 2733 Comfort



white/white

226 litre
<b>A</b> <sup>**</sup> 208/0.568 kWh ¹
SN-T
164.4/60/63.2 <sup>1</sup>

GP 2433 Comfort


<b>J. 4</b>	-	OUIIII	
Smart Frost	A		

144.7/60/63.2 1

white/white

SN-T

Frost	Fran
192 litre	158 lit
<b>A</b> <sup>++</sup> 192/0.525 kWh <sup>1</sup>	<b>△</b> ** 1
ON T	ONLT



GP 2033 Comfort

white/white

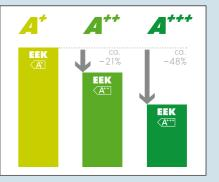
<sup>1</sup> To achieve the indicated energy consumption level, the wall spacers provided with the appliance must be used. These increase the appliance depth by approximately 3.5 cm. If the wall spacers are not used, the appliance will remain fully functional, but will have a slightly higher energy consumption level.



### Table-height freezers with SmartFrost



With the SmartFrost technology, ice build-up is greatly reduced. This makes defrosting rarely necessary. The interior walls of the freezer compartment are very smooth and easy-to-clean. Freezer drawers and glass shelves made of safety glass can be removed easily. The whole interior can be used as VarioSpace for large produce.



Innovative freezers from Liebherr in a new energy-saving dimension: In the best **A+++** energy efficiency class, the appliances are approximately 48 % more energy efficient than the top limit of class A+.



Attractively designed, the robust removable **transparent drawers** with an easy-to-clean interior provide ample storage and the best possible storage solution for frozen food.



PLUS X AWARD\*

LIEBHERR

GP 1486

The elegant and precise **MagicEye** control with its digital temperature display lets you keep the temperature at exactly the level you select. The clear arrangement of the function buttons makes for easy and convenient use. The **automatic SuperFrost** function quickly reduces the temperature to freeze your food while preserving the vitamins.



The **slimline door handle** is aesthetically pleasing and ergonomically designed for ease of opening.



The **top** of the table-height freezer is extremely robust, with a scratch and heat resistant surface.

#### **Table-height freezers with SmartFrost**

#### Electronic control system

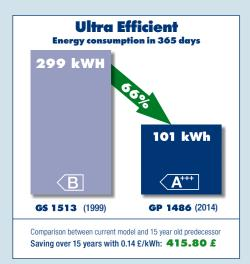
- MagicEye with LCD digital temperature display with Premium-models
- · MagicEye control with LCD and visual temperature display with GX 823 and G 1213
- · Automatic SuperFrost function (Premium: quantity-controlled; Comfort: time-controlled)
- · Visual temperature alarm in case of malfunction
- Audible temperature alarm in case of malfunction with Premium-models
- · Control lamps for mains, alarm and SuperFrost

#### Freezer compartment

- · SmartFrost: Easy defrosting with smooth and easy-to-clean interior
- · FrostSafe system with completely enclosed, transparent drawers
- · VarioSpace: removable drawers and intervening glass shelves

#### **Features**

- · SwingDesign (except GPesf 1476)
- · HardLine with GPesf 1476
- · Suitable for installation in a row of kitchen units through front ventilation
- · Height-adjustable feet at the front
- · Reversible doors









- 22 5 32

the vitamins.

The elegant and precise

MagicEye control with

its digital temperature

display lets you keep the

temperature at exactly the level you select. The

clear arrangement of the function buttons makes

for easy and convenient use. The automatic

SuperFrost function quickly reduces the

temperature to freeze your food while preserving





GX 823 Comfort

### Table-height freezers with SmartFrost

Total net capacity Freezer compartment

Energy efficiency class energy cons. in 365 days/24 h

Climate rating

Exterior dimensions in cm (h/w/d)

Adjustable cooling circuits

Door/Side walls

Also available as



Frost A
104 litre
<b>A</b> *** 101/0.276 kWh <sup>1</sup>
SN-T
85.1/60.2/62.8 <sup>1</sup>
1
white/white

<b>GPesf 1476</b> P	remium
Smart Frost	
10.4 154	

104 litre
(A** 152/0.414 kWh 1
SN-T
85.1/60.2/61 <sup>1</sup>
1
Stainless steel/silver

GP 1476 in white/white, depth: 62.8 cm

## GP 1376 Premium

104 litre
<b>△</b> 152/0.414 kWh <sup>1</sup>
SN-T
85.1/55.3/62.4 <sup>1</sup>
1
white/white



98 litre	69 litre
<b>A</b> 190/0.518 kWh	<b>A</b> 173/0.472
SN-T	SN-T
85.1/55.3/62.4	63.1/55.3/62.4
1	1
white/white	white/white



With the SmartFrost

technology, ice build-up

is greatly reduced. This

makes defrosting rarely

necessary. The interior walls of the freezer

compartment are very smooth and easy-to-clean.

Freezer drawers and glass shelves made of safety

glass can be removed easily. The whole interior can

be used as **VarioSpace** for large produce.

Innovative freezers from Liebherr in a new energy-saving dimension: In the best **A+++** energy efficiency

class, the appliances are approximately 48% more energy efficient than the top limit of class A+.

1 To achieve the indicated energy consumption level, the wall spacers provided with the appliance must be used. These increase the appliance depth by approximately 3.5 cm. If the wall spacers are not used, the appliance will remain fully functional, but will have a slightly higher energy consumption level.











**GNP 3013** 



**GNP 2713** 



**GNP 2313** 



**GNP 1913** 



















Also available in white as
Model classification <sup>1</sup>
Energy efficiency class
Energy consum. in 365 days/24 h <sup>3</sup>
Total net capacity
Star coding <sup>4</sup>
Storage time during malfunctions
Freezing capacity in 24 hours
Climate rating <sup>5</sup>
Noise level
Voltage
Connection rating
Freezer compartment
NoFrost/SmartFrost
Defrosting
SuperFrost
Interior light
VarioSpace
Cold storage accumulators
Number of drawers
Herb and berry tray
Dimensions
Height/Width
Depth incl. distance from wall
Type of appliance
box/table height/upright appliance
under worktop
Features
Slimline door handles
with integr. opening mechanism
Design

Comfort	Comfort	Comfort	Comfort	Comfort	Comfort	
08	08	08	08	08	08	
<b>△A</b> ** <sup>2</sup>	<u>A</u> <sup>++</sup> <sup>2</sup>	<b>△A</b> ** <sup>2</sup>	<b>△</b> A** <sup>2</sup>	<b>△</b> A** <sup>2</sup>	<b>△A</b> ** <sup>2</sup>	
297/0.813 kWh <sup>2</sup>	271/0.742 kWh <sup>2</sup>	248/0.677 kWh <sup>2</sup>	227/0.621 kWh <sup>2</sup>	207/0.567 kWh <sup>2</sup>	187/0.511 kWh <sup>2</sup>	
351 litre	304 litre	261 litre	224 litre	188 litre	151 litre	
****	* * * *	****	****	****	****	
34 h	34 h	24 h	24 h	24 h	24 h	
26 kg	24 kg	20 kg	18 kg	16 kg	15 kg	
SN-T	SN-T	SN-T	SN-T	SN-T	SN-T	
41 dB(A)	40 dB(A)	42 dB(A)	42 dB(A)	42 dB(A)	42 dB(A)	
220-240V~	220-240V~	220-240V~	220-240V~	220-240V~	220-240V~	
1.3 A	1.3 A	1.3 A	1.3 A	1.3 A	1.3 A	
NoFrost	NoFrost	NoFrost	NoFrost	NoFrost	NoFrost	
Automatic	Automatic	Automatic	Automatic	Automatic	Automatic	
time-controlled	time-controlled	time-controlled	time-controlled	time-controlled	time-controlled	
light bulb	light bulb					
•	•	•	•	•	•	
8	7	7 + 1	6 + 1	5 + 1	4 + 1	
		•	•	•	•	
194.7/69.7 cm	175.1/69.7 cm	184.1/60 cm	164.4/60 cm	144.7/60 cm	125/60 cm	
75 cm <sup>2</sup>	75 cm <sup>2</sup>	63 cm <sup>2</sup>	63 cm <sup>2</sup>	63 cm <sup>2</sup>	63 cm <sup>2</sup>	
-/-/•	-/-/•	<b>-/-/•</b>	-/-/•	-/-/•	-/-/•	
•	•	•	•	•	•	
•	•	•	•	•	•	
SwingLine	SwingLine	SwingLine	SwingLine	SwingLine	SwingLine	
04, 05	04, 05	04, 05, 06	04, 05, 06	04, 05, 06	04, 05, 06	

G 3513 Comfort	GP 2733 Comfort	GP 2433 Comfort	GP 2033 Comfort	<b>GP 1486</b> Premium	<b>GPesf 1476</b> Premium	<b>GP 1376</b> Premium	G 1213	GX 823 Comfort
					GP 1476			
00	0.0	0.0	0.0	00	00	00	00	00
08 ( <b>A</b> **) <sup>2</sup>	08	08 ( <b>A</b> **) 2	08 ( <b>A</b> **) 2	08 (A***) 2	08 (A <sup>++</sup> ) <sup>2</sup>	08 (A <sup>++</sup> ) <sup>2</sup>	08	08
							A*	A <sup>+</sup>
267/0.731 kWh <sup>2</sup>	208/0.568 kWh <sup>2</sup>	192/0.525 kWh <sup>2</sup>	176/0.482 kWh <sup>2</sup>	101/0.276 kWh <sup>2</sup>	152/0.414 kWh <sup>2</sup>	152/0.414 kWh <sup>2</sup>	190/0.518 kWh	173/0.472 kWh
356 litre	226 litre	192 litre	158 litre	104 litre	104 litre	104 litre	98 litre	69 litre
****	****	****	****	****	****	****	****	****
34 h	28 h	26 h	24 h	32 h	30 h	30 h	26 h	18 h
25 kg	22 kg	22 kg	19 kg	11 kg	11 kg	11 kg	11 kg	8 kg
SN-T	SN-T	SN-T	SN-T	SN-T	SN-T	SN-T	SN-T	SN-T
40 dB(A)	40 dB(A)	40 dB(A)	40 dB(A)	38 dB(A)	40 dB(A)	40 dB(A)	42 dB(A)	42 dB(A)
220-240V~	220-240V~	220-240V~	220-240V~	220-240V~	220-240V~	220-240V~	220-240V~	220-240V~
1.3 A	1.3 A	1.3 A	1.3 A	0.9 A	0.9 A	0.9 A	0.9 A	0.9 A
SmartFrost	SmartFrost	SmartFrost	SmartFrost	SmartFrost	SmartFrost	SmartFrost	SmartFrost	SmartFrost
Manual	Manual	Manual	Manual	Manual	Manual	Manual	Manual	Manual
time-controlled	time-controlled	time-controlled	time-controlled	quantity-controlled	quantity-controlled	quantity-controlled	time-controlled	time-controlled
light bulb	time-controlled	time-controlled	time-controlled	quartity-controlled	quantity-controlled	quartity-controlled	tillie-collti olled	time-controlled
• Ingrit buib				•	•	•	•	
•	•	•	•	2	2	2	•	•
7 . 4	7	6	5	4	4	4	3	2
7 + 1	1	0	3	4	4	4	3	2
•								
175 1 /00 7	1044/00	1447/00	105 /00	051/000	05 1 /00 0	054/550	051/550	004/550
175.1/69.7 cm	164.4/60 cm	144.7/60 cm	125/60 cm	85.1/60.2 cm	85.1/60.2 cm	85.1/55.3 cm	85.1/55.3 cm	63.1/55.3 cm
75 cm <sup>2</sup>	63.2 cm <sup>2</sup>	63.2 cm <sup>2</sup>	63.2 cm <sup>2</sup>	62.8 cm <sup>2</sup>	61 cm <sup>2</sup>	62.4 cm <sup>2</sup>	62.4 cm	62.4 cm
					GP 1476: 62,8 cm <sup>2</sup>			
-/-/•	-/-/•	-/-/•	-/-/•	-/•/-	-/•/-	-/•/-	-/•/-	• / - / -
-/-/•	-/-/•	-/-/•	-/-/•	-/•/-	-/•/-	-/•/-	-/-/-	• / - / -
				•	•	•	•	
•	•	•	•	•	•	•		•
•	•	•	•					
SwingLine	SwingLine	SwingLine	SwingLine	SwingDesign	HardLine	SwingDesign	SwingDesign	SwingDesign
					GP 1476:			
					SwingDesign			
05	05, 06	05, 06	05, 06	05	05, 16, 17	05	05	05

Accessories (see page 80-83)

5 Climate Ratings: SN +10 °C to +32 °C ST +16 °C to +38 °C

**N** +16 °C to +32 °C **T** +16 °C to +43 °C

67

<sup>1</sup> Model classification 08: Freezers

<sup>2</sup> To achieve the indicated energy consumption level, the wall spacers provided with the appliance must be used. These increase the appliance depth by approximately 3.5 cm. If the wall spacers are not used, the appliance will remain fully functional, but will have a slightly higher energy consumption level.

<sup>3</sup> Commission Delegated Regulation (EU) No 1060/2010

<sup>4 \*\*\*</sup> freezer compartment with -18 °C or colder





All operating and control functions are clearly and practically integrated into the ergonomically designed

**chest freezer handle.** The temperature can be set using the easy-to-operate control knob. The automated SuperFrost system freezes food quickly to optimally preserve vitamins. As soon as the food is completely frozen, the automated SuperFrost function switches back to normal mode.



Frosting over of the freezer and frozen food is reduced, reducing the number of times you need to defrost

the freezer. StopFrost prevents a vacuum from building up, ensuring the lid opens easily.



Chest freezers in the premium range benefit from the SoftSystem closing mechanism, a

convenient and highly desirable feature for everyday use. Integrated into the hinge on the freezer lid, SoftSystem gently and reliably cushions movement when the appliance is closed – even if done so forcibly or abruptly.

#### Electronic control system


- · MagicEye with digital temperature display
- · Automatic SuperFrost function, quantity-controlled
- · Visual and audible warning signal in case of malfunction
- · Control lamps for mains, alarm, SuperFrost, FrostControl and child lock

#### Freezer compartment

- · Low-vibration, quiet and easy to clean due to condenser embedded in foam
- · Interior light
- · StopFrost function
- · Water drain
- · Divider consisting of a removable freezer tray can also be used as a water collection tray

#### Features

- SoftSystem
- · SwingDesign
- · Ergonomic chest handle
- · Lock available







#### **Chest freezers**

Finish

Total net capacity Freezer compartment Energy efficiency class energy cons. in 365 days/24 h Climate rating Exterior dimensions in cm (h/w/d) Adjustable cooling circuits Number of baskets Maximum number of baskets



276 litre	200 litre
<b>A</b> *** 137/0.373 kWh	<b>△A</b> <sup>+++</sup> 117/0.318 kWh
SN-T	SN-T
01.7/128.5/75.8	91.7/112.9/75.8
	1
3	3
0	10
vhite	white

#### Electronic control system

- · Automatic SuperFrost function, time-controlled
- · Visual warning signal in case of malfunction
- · Control lamps for mains, alarm, SuperFrost and FrostControl

#### Freezer compartment

- · Low-vibration, quiet and easy to clean due to condenser embedded in foam
- · Interior light (except GT 2132)
- StopFrost function
- · Water drain
- · Divider consisting of a removable freezer tray can also be used as a water collection tray

#### Features

- SwingDesign
- · Ergonomic chest handle



All operating and control functions are clearly and practically integrated into the ergonomically designed

**chest freezer handle.** The temperature can be set using the easy-to-operate control knob. The automated SuperFrost system freezes food quickly to optimally preserve vitamins. As soon as the food is completely frozen, the automated SuperFrost function switches back to normal mode.



Frosting over of the freezer and frozen food is reduced, reducing the number of times you need to defrost

the freezer. StopFrost prevents a vacuum from wall, minimising vibration and promoting quieter building up, ensuring the lid opens easily.



Jointless foam insulation The heat-exchange

condenser is embedded in foam along the exterior

operation. No condensation forms on the outside and the smooth outside walls are easy-to-clean.





#### **Chest freezers**

Total net capacity Freezer compartment Energy efficiency class energy cons. in 365 days/24 h Climate rating Exterior dimensions in cm (h/w/d) Adjustable cooling circuits Number of baskets Maximum number of baskets Finish





572 litre
(A) 412/1.128 kWh
SN-T
91.7/164.4/80.7
1
3
16
white

#### GT 3632 Comfort



**A**<sup>++</sup> 225/0.614 kWh

91.7/112.9/75.8

324 litre

SN-T

GT 2632	Comfo
Frost A	

GT 2632	Comfort
Stop Frost	**

GT 213	<b>32</b>	Com	for
Stop Front	A	**	

237 litre	193 litre
<b>△A</b> ** 190/0.518 kWh	<b>△A</b> ** 172/0.470 kWh
SN-T	SN-T
91.7/86.9/75.8	91.7/75/75.8
1	1
2	1
7	4
white	white

71













Type/model numbers	GTP 3156	GTP 2356	GT 6122	GT 3632	GT 2632	GT 2132
	Premium	Premium	Comfort	Comfort	Comfort	Comfort
Model classification <sup>1</sup>	09	00	00	00	00	09
	09 (A***)	09 《A***	09 (A*)	09 ( <b>A</b> **)	09 <b>A</b> **	09 (A**)
Energy efficiency class	137/0.373 kWh	117/0.318 kWh	412/1.128 kWh	225/0.614 kWh	190/0.518 kWh	172/0.470 kWh
Energy consum. in 365 days/24 h <sup>2</sup>	276 litre	200 litre	572 litre	324 litre	237 litre	193 litre
Total net capacity Star coding <sup>3</sup>	X * * *	****	3/2 iide ****	324 III.E ****	237 nue	* * * * *
Storage time during malfunctions	75 h	110 h	76 h	70 h	60 h	51 h
Freezing capacity in 24 hours	31 kg	23 kg	33 kg	28 kg	24 kg	20 kg
Climate rating <sup>4</sup>	SN-T	SN-T	SN-T	SN-T	SN-T	SN-T
Noise level	38 dB(A)	38 dB(A)	40 dB(A)	40 dB(A)	38 dB(A)	38 dB(A)
Voltage	220-240V~	220-240V~	220-240V~	220-240V~	220-240V~	220-240V~
Connection rating	0.5 A	0.5 A	1.5 A	1.2 A	0.5 A	0.5 A
Connection rating	0.5 A	0.5 A	1.5 A	1.2 A	0.5 A	0.5 A
Freezer compartment						
StopFrost function	•	•	•		•	•
Defrosting	Manual	Manual	Manual	Manual	Manual	Manual
SuperFrost	quantity-controlled	quantity-controlled	time-controlled	time-controlled	time-controlled	time-controlled
Interior light	light bulb	light bulb	light bulb	light bulb	light bulb	ume-controlled
Number of baskets	3	3	3	2	2	1
more available for subsequent fitting	7	7	13	8	5	3
Maximum number of baskets	10	10	16	10	7	4
Defrost water drain	•	•	•	•	•	•
Number of Freezer-Trays	1	1	1	1	1	1
Number of Freezer-frays		1	1	1	1	1
Dimensions						
Height/Width	91.7/128.5 cm	91.7/112.9 cm	91.7/164.4 cm	91.7/112.9 cm	91.7/86.9 cm	91.7/75 cm
Depth incl. distance from wall	75.8 cm	75.8 cm	80.7 cm	75.8 cm	75.8 cm	75.8 cm
Deptir mer. distance from wan	70.0 6111	7 3.0 6111	00.7 cm	70.0 0111	70.0 0111	70.0 0111
Features						
SoftSystem	•	•				
Electronic control	•	•	•	•		•
Lock	•	•				
Ergonomic chest handle	•	•	•	•	•	•
Design	SwingDesign	SwingDesign	SwingDesign	SwingDesign	SwingDesign	SwingDesign
Doolgii	ownigboolgii	OffingDooign	owngbooign	OwingDoolgii	ownig boolgii	Gwilig Doolgii
Accessories (see page 80–83)	05, 06, 07	06, 07	05, 06, 07, 08	05, 06, 07, 08	05, 06, 07, 08	05, 06, 07, 08
nocessures (see page 00-03)	00, 00, 01	00, 01	03, 00, 07, 00	00, 00, 07, 00	00, 00, 07, 00	00, 00, 07, 00

1 Model classification 09: Chest freezers

2 Commission Delegated Regulation (EU) No 1060/2010

4 Climate Ratings: SN +10 °C to +32 °C ST +16 °C to +38 °C N +16 °C to +32 °C T +16 °C to +43 °C

3 \*\*\*\* freezer compartment with -18 °C or colder





### **Vinidor range**

The Vinidor range offers ultimate flexibility and combines the advantages of both wine storage cabinets and multi-temperature wine cabinets in a single appliance. Appliances in the range come with either two or three temperature zones, which can be set independently to the required temperature between +5°C and +20°C. Accordingly, an appliance with three temperature zones can simultaneously store red wine, white wine, and champagne all at their optimum serving temperature. Vinidor appliances also offer the perfect climate for long-term wine storage. The varying sizes of the temperature zones, together with the fully adjustable temperature controls, make these appliances suitable for just about any collection of wines.







control functions.



The LED lighting in the wine cooling compartments can be dimmed to give a pleasing ambient light inside the appliance. All Vinidor appliances are equipped with this innovative, no-heat LED lighting concept.



The **tinted safety glass** in the Liebherr wine cabinets guarantees the essential UV protection for your fine wines. The practical aluminium door handle, with integrated opening mechanism, allows the door of the appliance to be opened conveniently with a minimum of effort.



The Vinidor appliances are equipped with solid wooden shelves mounted on telescopic rails. The handcrafted shelves made from untreated wood are ideal for storing Bordeaux bottles safely, providing a clear view and easy access. Storing the bottles in opposite directions permits full use of the capacity. The clip-on labelling system provides a quick and clear overview of your wine store.



The practical **presentation shelf** of the Vinidor models fulfills both bottle storage and bottle presentation functions. The bottles can be stored horizontally at the rear.



The **SoftSystem** feature provides added safety and convenience. Integrated on the door, the SoftSystem cushions movement when the door is closed. This SoftSystem ensures that the door closes gently even when fully loaded inside. The door automatically closes from an angle of approximately 45°.







## Wine storage cabinets GrandCru and Vinothek

Wine storage cabinets can be set to the exact temperature required within the range of +5 °C to +20 °C. This ensures that the selected temperature is maintained constantly and uniformly throughout the interior. Our wine storage cabinets are ideal for storing wines for long periods of time to allow them to mature to perfection. Depending on what temperature the appliances are set to, they can also be used for keeping white wine or red wine at exactly the right temperature for serving.





The precision **electronic control system** is clearly arranged in the insulation plate. The digital temperature display can be read from the outside of appliances with glass doors. The door and temperature alarm alerts the user to any irregularities, e.g. a door that has been left open. The child lock prevents any inadvertent changes to the control system.

your Smartphone to

find out more about

wine.liebherr.com



The bottle shelves, made of untreated wood are variably height-adjustable to provide an optimum overview and a clear storage layout. The bottles can be stored in opposite directions to make full use of the capacity. The wooden shelves are designed to safely hold Bordeaux bottles.






## Multi-temperature wine cabinets Vinothek

These appliances incorporate a climate control system which graduates the temperature. In the upper zone, for example, red wine can be kept at +18 °C while the lower zone, set at +5 °C, will be particularly suitable for sparkling wine or champagne.





The wine cabinets are equipped with an accurate **electronic control system** with digital temperature display. These appliances incorporate a special climate control system that can layer the temperatures. In the upper zone, for example, red wine can be kept at +16 °C to +18 °C while the lower zone is set at +5 °C to +7 °C.



**Ideal humidity via Lava stone**. The humidity in the Vinothek models can be increased by using Lava stone.

























Type/model numbers	WTes 5872	WTes 5972	WTpes 5972	WTes 1672	WKt 6451	WKt 5552	WKes 4552	WKt 4552	WKes 653	WKb 4212	WKr 3211	WKb 1812	WTb 4212	ZKes 453
	Vinidor	Vinidor	Vinidor	Vinidor	GrandCru	GrandCru	GrandCru	GrandCru	GrandCru	Vinothek	Vinothek	Vinothek	Vinothek	Humidor
Also with full door, bordeaux red										WKr 4211 🗥			WTr 4211	
Model classification <sup>1</sup>	02	02	02	02	02	02	02	02	02	02	02	02	02	
Max. No. of Bordeaux bottles 0.75 Ltr <sup>2</sup>	178	211	155	34	312	253	201	201	12	200	164	66	200	
Total gross/net capacity	578/505 litre	593/526 litre	593/528 litre	123/95 litre	666/625 litre	573/525 litre	478/435 litre	478/435 litre	56/38 litre	427/401 litre	322/300 litre	151 / 134 litre	427/401 litre	43/39 litre
Energy efficiency class	B	B	B	A	(A*)	A	A	A	( <u>A</u> *)	A	( <u>A</u> *)	A	A	
Energy consum. in 365 days/24 h <sup>3</sup>	245/0.670 kWh	248/0.679 kWh	248/0.679 kWh	137/0.375 kWh	143/0.391 kWh	179/0.490 kWh	171/0.468 kWh	171/0.468 kWh	103/0.280 kWh	168/0.460 kWh	126/0.344 kWh	146/0.400 kWh	168/0.460 kWh	185/0.506 kWh
Noise level	38 dB(A)	38 dB(A)	38 dB(A)	38 dB(A)	41 dB(A)	41 dB(A)	41 dB(A)	41 dB(A)	41 dB(A)	41 dB(A)	40 dB(A)	38 dB(A)	40 dB(A)	
Climate rating <sup>4</sup>	SN-ST	SN-ST	SN-ST	SN-ST	SN-T	SN-ST	SN-ST	SN-ST	SN	SN-ST	SN-T	SN-ST	SN-ST	N
Voltage/Connection rating	220-240V~/1.0 A	220-240V~/1.0 A	220-240V~/1.0 A	220-240V~/0.8 A	220-240V~/2.0 A	220-240V~/1.5 A	220-240V~/1.2 A	220-240V~/1.2 A	220-240V~/0.5 A	220-240V~/1.2 A	220-240V~/1.0 A	220-240V~/1.0 A	220-240V~/1.2 A	220-240V~/0.5 A
Wine storage compartment														
Temperature zones/-range	3/+5°C to +20°C	2/+5°C to +20°C	2/+5°C to +20°C	2/+5°C to +20°C	1/+5°C to +20°C	1/+5°C to +20°C	1/+5°C to +20°C	1/+5°C to +20°C	1/+5°C to +20°C	1/+5°C to +20°C	1/+5°C to +20°C	1/+5°C to +20°C	6/+5°C to +18°C	1/+16°C to +20°C
Air humidity														68 % to 75 %
Adjustable cooling circuits	3	2	2	2	1	1	1	1	1	1	1	1	1	1
Type of control	LCD display	LCD display	LCD display	LCD display	MagicEye	MagicEye	MagicEye	MagicEye	LCD display	MagicEye	MagicEye	MagicEye	MagicEye	LCD display
Temperature display	internal digital	internal digital	internal digital	internal digital	external digital	internal digital	internal digital	internal digital	internal digital	external digital	external digital	external digital	external digital	internal digital
Humidity control via	switchable ventilation	switchable ventilation	switchable ventilation	switchable ventilation	switchable ventilation	switchable ventilation	Lava stone	Touch electronic						
Forced air system/Defrosting	• / Automatic	• / Automatic	• / Automatic	• / Automatic	• / Automatic	• / Automatic	- / Automatic	• / -						
Interior light	LED	LED	LED	LED	•	LED	LED	LED	LED	• (except WKr 4211)		•	• (except WTr 4211)	LED
permanently activated/dimmable	• / •	• / •	•/•	• / •	-/-	• / –	•/-	•/-	• / •	• / -	-/-	• / -	• / -	•/•
Shelf material	wooden shelf	wooden shelf	wooden shelf	wooden shelf	wooden shelf	zinced rails	wooden shelf	Spanish cedar wood						
Storage shelves	13	10	6	5	7	7	6	6	3	6	4	3	6	2
therof running on telescopic rails	10	8	5	3										
therof presentation shelf	1	I	2											
therof pull-out shelf for upright bottles  Height-adjustable shelves			2			•	•	•		•	•			
Dimensions					•	•	•	•		•	•	•	•	
Exterior dimensions in cm (h/w/d) <sup>5</sup>	192/70/74.2	192/70/74.2	192/70/74.2	82.2/60/57.5	193/74.7/75.9	192/70/74.2	165/70/74.2	165/70/74.2	61.2/42.5/47.8	165/60/73.9	135/60/73.9	89/60/61.3	165/60/73.9	61.2/42.5/47.8
Features	192/10/14.2	192/10/14.2	192/10/14.2	02.2700737.3	193/14.1/13.9	192/10/14.2	103/10/14.2	103/10/14.2	01.2/42.3/47.0	103/00/73.9	133700773.9	09/00/01.3	103/00/73.9	01.2/42.3/47.0
Interface	HomeDialog	HomeDialog	HomeDialog		HomeDialog-ready	HomeDialog-ready	HomeDialog-ready	HomeDialog-ready		HomeDialog-ready	HomeDialog-ready	HomeDialog-ready	HomeDialog-ready	
SmartSteel	Tiomobialog	Homobialog	Homobialog		Tiomobialog roady	Homobialog roady	Tiomobialog roady	Tiomebialog ready		Tiomobialog roady	Tiomebialog ready	Tiomobialog roady	Tiomobialog roady	•
Design	HardLine	HardLine	HardLine	HardLine	SwingLine	HardLine	HardLine	HardLine	HardLine	HardLine	HardLine	HardLine	HardLine	HardLine
SoftSystem	•	Hardenio	Hardelilo	Tital dElilo	OWINGENIO	Hardenio	Tidi delilo	TraidEllio	TididEllio	Tital dElilo	TraidEllio	TididEllio	TiardEllio	Tididellio
Slimline door handle	aluminium massif	aluminium massif	stainless steel	stainless steel	aluminium massif	aluminium massif	aluminium massif	aluminium massif		black	black	black	black	
with integr. opening mechanism	•	•			•	•	•	•						
Door	Tinted glazed door	Tinted glazed door	Tinted glazed door	Tinted glazed door	Full door, terra	Tinted glazed door	Tinted glazed door	Tinted glazed door	Tinted glazed door	Tinted glazed door	Full door, bordeaux red	Tinted glazed door	Tinted glazed door	Tinted glazed door
Frame	stainless steel	stainless steel	stainless steel	stainless steel	,	terra	stainless steel	terra	stainless steel, SmartSteel			black	black	stainless steel, SmartSteel
Side walls	stainless steel	stainless steel	stainless steel	stainless steel	terra	terra	stainless steel	terra	stainless steel, SmartSteel		black	black	black	stainless steel, SmartSteel
Door hinges	right, reversible	right, reversible	right fixed	right, reversible	right, reversible	right, reversible	right, reversible	right fixed						
Lock	•	•	•	•	•	•	•	•	•			<u> </u>		•
Activated FreshAir charcoal filter	•	•	•	•	•	•	•	•	•	•	•	•	•	•
Drawers for accessories									1					
Presentation boxes														2
Accessories (see page 80–83)	09, 11, 13, 16, 17, 19	09, 11, 13, 16, 17, 19	09, 13, 16, 17, 19	09, 13, 16, 17	09, 13, 19	09, 11, 12, 13, 19	09, 11, 12, 13, 16, 17, 19	09, 11, 12, 13, 19	09, 13, 15	08, 09, 12, 13, 19	08, 09, 12, 13, 19	08, 09, 13, 14, 19	08, 09, 10, 12, 13, 19	09, 15
, ,,,,,,,,,,,,,,,,,,,,,,,,,,,,,,,,,,,,,	, , , , , , , ,	. , , ., ,	. , , , .							, , , , ,	. , , ., .		, ,	

<sup>1</sup> Model classification 02: Wine cabinets

<sup>2</sup> These models are only bound for storing wine Maximum DIN norm bordeaux bottles capacity (0.75 I) as per norm NF H 35-124 (H: 300.5 mm, Ø 76.1 mm)

<sup>3</sup> With +25°C ambient temperature, switched-off interior light and +12°C interior temperature Commission Delegated Regulation (EU) No 1060/2010

**<sup>4</sup>** Climate Ratings: **SN** +10 °C to +32 °C **ST** +16 °C to +38 °C **N** +16 °C to +32 °C **T** +16 °C to +43 °C

<sup>5</sup> incl. distance from wall

#### 01 **Bottle shelf**

The bottle shelf provides elegant and practical storage for drinks.

60 cm wide: CP 40; CNP	7112 446
55 cm wide: <b>K 23, K 27; CTP 21, CTP 25, CTP 29;</b>	
CNsI 3033; CUP 22, CUP 27, CUP 30	7112 822
60 cm wide: CUP 3221	7112 822
60 cm wide: <b>KP 2620, KP 3120</b>	7112 826
60 cm wide: <b>KP 36, KP 42; KB</b>	7112 448

7112 448
7112 444
7112 442
7112 325
7112 341



02 **Water filter** 

Replacement for the integrated water filter. Provides perfect water quality every time in appliances with an IceMaker and IceCenter. The electronic control unit indicates when the water filter needs to be replaced.



CBNes 6256; SBSes 8283 7440 002

03

#### Three-metre hose for IceMaker/IceCenter

Reinforced flexible hose (1m long) for appliances with a ¾" plumbed-in connection.



Plumbed-in appliances

#### 04 Vario energy-saving panel

The Vario energy saving plate can shut off unused drawers in NoFrost upright freezers and the full space BioFresh refrigerator. Energy consumption can be reduced by up 50%.



60 cm wide: GNP: GN: SBS

#### 9363 210 70 cm wide: **GNP; GN** 9363 372

#### 05 **Cold storage accumulator**

Freezers, and the freezer compartments of fridge-freezers are protected in the event of a power failure by the cold storage accumulator. This acts as an additional 'cold reserve' to prevent the temperature from rising in such circumstances, and thereby protects the frozen produce.





#### **Freezer tray**

The innovative freezer tray is perfect for freezing fruits, berries and herbs individually. Not only does this prevent them from sticking together, but it also ensures they retain their shape, and makes them easier to vacuum pack, and to divide into portions later on. When defrosting chest freezers, the freezer tray can be used to collect water. When not being otherwise used, it can be used as a space-saving partition wall.

60 cm wide: GNP; CNP; CBNP; SBS	7426 080
60 cm wide: CP 40, CP 38, CP 34; GP	7426 356
GTP 23	7431 419

06

80

GTP 31	7431 393
GT 21, GT 26, GT 36	7431 389
GT 61	7431 387



07 **Additional baskets for chest freezers** 

Versatility is increased by the use of additional baskets. These make it easier to sort small frozen food items, and facilitate easier access to stored produce.

GT 2132, GT 2632	7112 725
GT 3632	7113 557
GT 6122	7112 727

120		
3 557	GTP 2356	7112 317
727	GTP 3156	7113 555




The lock prevents unwanted access. Simply assemble on the housing with chest freezers and Vinothek wine cabinets. If two wine cabinets are set up side by side, the operation of the sideways lock is limited. In this case an additional lock can be fitted below.

Chest freezers	9590 835	Vinothek	9086 415



During prolonged storage, wines and cigars are sensitive to any odours that contaminate the storage environment. Liebherr appliances benefit from optimum air quality and freshness thanks to the easy-to-replace FreshAir active carbon filter which is integrated into the wine compartment of the SBSes 7165 Side-by-Side fridge-freezer, into all wine cabinets, and into the humidor. Annual replacement is recommended.



7433 243








#### 10 Lava stone

The humidity in the Vinothek multi-temperature wine cabinets can be increased as required using lava stones.



WTb 4212; WTr 4211 9590 785



The shelf can be used to present exquisite wines, or to safely store already-opened bottles.



Vinidor 7112 043 GrandCru

7113 619



The handcrafted shelf, made from natural wood, is the perfect accessory for safely storing Bordeaux bottles. Positioning the bottles in opposite directions enables full use of the shelf's capacity.



GrandCru

12

11

7112 159 Vinothek

#### 13 **Clip-on labelling system**

The clip-on labelling system provides a quick and clear overview of your wine store. The labelled cards can be easily inserted into the clips which can be attached as required.



Clip-on labelling for wooden shelves (5 pieces) 9086 709 Clip-on labelling for grill shelfs WKb/r 18 (2 pieces) 9086 723



**Galvanised grill shelf** 

Grill shelf for additional requirements.

14



15

#### **Underside cover for wall mounting**

Covers the underside, enabling compact appliances to be attractively wall mounted without their underside being



9590 519



#### Stainless steel cleaner

The stainless steel cleaner reliably and gently removes fingerprints, streaks, and stains from stainless steel surfaces. It cleans quickly, without streaking, and also prevents the subsequent accumulation of stubborn dirt. (Not suitable for use on SmartSteel fronts.)

250 ml es/esf-models (stainless steel without SmartSteel) 8409 022



17

#### Stainless steel polish

For polishing stainless steel surfaces after they have been cleaned (do not use on SmartSteel).

50 ml es/esf-models (stainless steel without SmartSteel) 8409 028 250 ml es/esf-models (stainless steel without SmartSteel) 8409 030



18

#### **HomeDialog master module**

HomeDialog can be used to display, manage and control up to six appliances via the display screen on the PremiumPlus combination fridge-freezers. The master appliance requires a HomeDialog master module to communicate with other networked appliances.

CBNPes 3967 9988 178



19

#### **HomeDialog slave module**

HomeDialog can be used to display, manage and control up to six appliances via the display screen on the PremiumPlus combination fridge-freezers. The appliance to be networked requires a HomeDialog slave module to communicate with the master appliance.

HomeDialog Slave Modul 9988 176

Retrofit kit additionally required 9590 585



WKb 1812 7112 035

# Subject to modification. Printed in Germany by Bechtle. 7943 166-11/30.0/12.2013

## For the best selection of refrigeration products visit your local Liebherr authorised dealer.

#### **Our catalogues**

Find out everything you need to know about Liebherr built-in appliances in the latest catalogue. In addition our special brochures contain comprehensive information about our BioFresh, FoodCentres and wine cabinet ranges. Available in printed format from retailers or as a PDF download from www.myliebherr.co.uk. On our website, our online consultant will help you find the appliance that's right for you in just a few steps.









View topic specific websites with in-depth information about BioFresh/NoFrost and wine cabinets via the QR code.







nofrost.lieb

**Smart communication on all fronts** 



Media app

Download all catalogues and videos to your tablet quickly and easily for instant offline access.



BioFresh app
Useful information about perfect food storage, as well as vitamin and mineral content.



WineGuide app
A brief overview of
Bordeaux wines and
their producers, plus
storage information.



Kitchen PhotoDesigner App
Be your own interior designer:
take a photo of your kitchen,
select the Liebherr model of
your choice and position it into
your photo by swiping the



IceCrusher App
Playful fun; With just a
tap, ice-cubes tumble
down your screen and
can be moved and
crushed.



is available for which operating system (Apple, Android etc.), and which device type.

Find out which app



The Liebherr-Hausgeräte YouTube channel provides interesting and helpful films showing you the functions of Liebherr refrigerators and freezers.









Learn all about our current social media channels

ocialmedia.home. liebherr.com

Your local Liebherr authorised dealer will help you make the right choice of refrigeration for your lifestyle.

